
LEAF INTERIORS LIBRARY CATALOGUE

100% AUSTRALIAN OWNED COMPANY



www.leafinteriors.com.au

QUICK REFERENCE



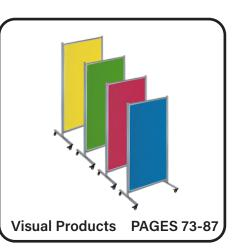












Quick Reference

CONTENTS PAGE

Library Environments & Circulation Counters	4-7
Slat Walls & End Panels	8-9
Shelving, Computer Benches & Breakout Areas	10-13
Book Displays & Storage	14-15
Library Gallery	16-17
Student Desks & Seating	18-19
Soft Seating	20-29
Ergonomic Gas Lift Chairs	30-39
Meeting Chairs & Sled Base Chairs	40-43
Hospitality Chairs & Stools	44-45
Oasis Furniture Range	46-51
Complete Storage System	52
Accessories	53-55
Boston Beech Range	56-59
Boston White Range	60-63
Rise Electric & Manual Height Desks	64
Reception Counters	65
Summit Metal Range	66-72
Visual Communications Acoustic Products	73-87



Website: www.leafinteriors.com.au Email: info@leafinteriors.com.au Phone: (07) 3801 3360

ENVIRONMENTS





ENVIRONMENTS





CIRCULATION COUNTERS





CIRCULATION COUNTERS





ALL PRICES EXCLUDE GST AND ARE SUBJECT TO CHANGE WITHOUT NOTICE • SOME ITEMS MAY REQUIRE ASSEMBLY EXPEDIA INSTALLATION SERVICE AVAILABLE • DELIVERY/FREIGHT APPLIES • PICK UP FROM WAREHOUSE – FREE

SLAT WALLS





BAY END PANELS




















SHELVING





SHELVING















COMPUTER BENCHES






BREAKOUT AREAS













ALL PRICES EXCLUDE GST AND ARE SUBJECT TO CHANGE WITHOUT NOTICE • SOME ITEMS MAY REQUIRE ASSEMBLY EXPEDIA INSTALLATION SERVICE AVAILABLE • DELIVERY/FREIGHT APPLIES • PICK UP FROM WAREHOUSE – FREE

BOOK DISPLAYS














BOOK DISPLAYS & STORAGE














GALLERY














GALLERY














STUDENT DESKS













ALL PRICES EXCLUDE GST AND ARE SUBJECT TO CHANGE WITHOUT NOTICE · SOME ITEMS MAY REQUIRE ASSEMBLY EXPEDIA INSTALLATION SERVICE AVAILABLE · DELIVERY/FREIGHT APPLIES · PICK UP FROM WAREHOUSE - FREE

STUDENT CHAIRS & STOOLS

warrantv

Primary Blue

ERGOS Student Chairs

360mm H Code: #04003

400mm H Code: #04004 430mm H Code: #04005

460mm H Code: #04006

Features:

- Anti Rock Design
- Strong One Piece Polypropylene Shell
- Superior Lumbar Support Reduces student fatigue
- Cutout Back Allows lower back breathing
- Lightweight Easy to carry
- Stackable For easy storage
- UV Protection
- 100% Recyclable
- Anti Bacterial Reduces bacterial by up to 99.99%
- European Design & Construction
- 360mm H Weight Limit is 100kg
- 400mm H Weight Limit is 120kg
- 430mm H Weight Limit is 160kg
- 460mm H Weight Limit is 170kg



Features:

- Flexible classroom seating
- Suitable for any age
- Active sitting, flexible and free sitting experience
- Four exciting colours to choose -Red, Yellow, Green and Blue



330mm High Code #04017 300mm Dia. Seat



380mm High Code #04018 300mm Dia. Seat



Slate

430mm High Code #04019 300mm Dia. Seat



OTTOMANS & TUB CHAIR



Venetian Ottoman

1030 W x 540 D x 410 H Black PU Finish Stainless Steel Frame Code #06079





Shaker Ottoman

320mm Round x 420 H Black Fabric Seat White Powdercoated Steel Base Code #06002



Poppie Square 550 W x 550 D x 450 H Charcoal Fabric Code #06003



Poppie Round 550mm Round x 450 H Charcoal Fabric Code #06004



Poppie Triangle 550 W x 550 D x 450 H Charcoal Fabric ^{Code #06005}

Petal

Full Fabric Tub Chair Stylish Tapered Back Rest Angled Cut Arm Rests Code #06413





SOFT SEATING

PLAYFUL RANGE





warranty



Playful Curve

- High Density Foam
- Linkable
- Chrome Metal Feet
- Available in Black PU only
- Optional Back Code #01178



Playful Straight

- High Density Foam
- Linkable
- Chrome Metal Feet
- Available in Black PU only
 - Optional Back





Cinder

- High Density Foam
- Plywood Frame
- Chrome Feet
- Weight Limit is 120kg
 Code #01194





Jamie Tub

- High Density Foam
- Steel Frame
- Plastic Feet
- Weight Limit is 120kg Code #01181

ALL PRICES EXCLUDE GST AND ARE SUBJECT TO CHANGE WITHOUT NOTICE • SOME ITEMS MAY REQUIRE ASSEMBLY EXPEDIA INSTALLATION SERVICE AVAILABLE • DELIVERY/FREIGHT APPLIES • PICK UP FROM WAREHOUSE – FREE

SOFT SEATING



Olah Scoop Red

Code #01168

Sled Base Chrome Frame

Weight Limit is 130kg



5 YEAR warranty



Olah Scoop Charcoal

- Sled Base Chrome Frame
- Weight Limit is 130kg
 Code #01167



SOFT SEATING



Velocity Splash Red

- Contemporary Look
- Chrome Sled Base
 Code #06073-R





Velocity Splash Charcoal

- Contemporary Look
- Chrome Sled Base
 Code #06073-B



5 YEAR warranty



- Grey or Olive Fabric
- Elegant black powder-coated 4 star leg base
 - Code #07002



Velocity PU

- Black or Tan PU
- Elegant black powder-coated 4 star leg base

Code #07003



ALL PRICES EXCLUDE GST AND ARE SUBJECT TO CHANGE WITHOUT NOTICE · SOME ITEMS MAY REQUIRE ASSEMBLY EXPEDIA INSTALLATION SERVICE AVAILABLE · DELIVERY/FREIGHT APPLIES · PICK UP FROM WAREHOUSE - FREE





Soft Seating



Relax 1 Seater

- Black Only
- Stainless Steel Frame
- Weight Limit is 130kg
- Code #01185



warranty

Relax 2 Seater

- Black Only
- Stainless Steel Frame
- Weight Limit is 260kg

Code #01186







Charisma 1 Seater

- Black Only
- Stainless Steel Frame
- Weight Limit is 130kg
 - Code #01187

Charisma 2 Seater

- Black Only
- Stainless Steel Frame
- Weight Limit is 130kg

Code #01188





Verona 1 Seater

- 800L x 780D x 720H
- Removable Back Cushion
- Adjustable Tubular Feet
- Easy to Keep Clean

Code: #06463



Verona 2 Seater

- 1200L x 780D x 720H
- Removable Back Cushion
- Adjustable Tubular Feet
- Easy to Keep Clean





Noosa 1 Seater

- 950L x 750D x 740H
- 30mm Elegant Tube Chrome Frame
- Other Colours Available

Code: #06451



Noosa 2 Seater

- 1400L x 750D x 740H
- 30mm Elegant Tube Chrome Frame
- Other Colours Available
 Code: #06452

EVOLVE LOUNGES





Evolve Triple Lounge

 1830 W x 940 D x 710 H Code #06401



 Evolve Triple Lounge - Back to Back
 1830 W x 1880 D x 710 H Code #06403

EVOLVE LOUNGES



Soft Seating

GAS LIFT CHAIRS & STOOLS



lcon

- Black, Silver, Lime, Blue and Red
- Single Point Lock
- Home Office or Light Commercial
 Code #06068





- Titan
- Adjustable Seat Height
- Adjustable Back Height
- Fixed Arms
- Black Only
- Weight Limit is 120kg
 Code #01005



Rocket

- Gas Lift
- 400mm Round Seat
- Black PU Easy to Clean
 Code #06070

Rocket Drafting

- Gas Lift
- 400mm Round Seat
- Drafting Kit
- Black PU Easy to Clean
 Code #06071

GAS LIFT CHAIRS



Galaxy - Black

- Adjustable Seat Height
- Fixed Arms
- Butterfly Mechanism
- Weight Limit is 120kg
 Code #01001-BLACK



Galaxy - Blue

warranty

- Adjustable Seat Height
- Fixed Arms
- Butterfly Mechanism
- Weight Limit is 120kg
 Code #01001-BLUE



Galaxy - Green

- Adjustable Seat Height
- Fixed Arms
- Butterfly Mechanism
- Weight Limit is 120kg
 - Code #01001-GREEN



Galaxy - Red

- Adjustable Seat Height
- Fixed Arms
- Butterfly Mechanism
- Weight Limit is 120kg
 Code #01001-RED

ERGONOMIC CHAIRS

Available Options



Adjustable Arm Black Code #06011



Drafting Kit Code #06012



Chrome Base Code #06013

Fabric Range







Meila Lux - Black Only

- Commercial Quality
- Medium Back
- Gas Lift
- Back Tilt
- Seat Tilt
- Injection moulded foam
- Black Only
 Code #06007



32

ERGONOMIC CHAIRS



- Fully Ergonomic
 - Code #06015

ERGONOMIC CHAIRS



Isaiah Mesh Back

- Plastic Perforated Back
- Arms
- Single Point Tilt Lock
- Black Only
 Code #06030

5 YEAR

warranty

Aire

- Fully Ergonomic
- Curved Mesh Back
- Adjustable Arms Included
- Black
 Code #06017



- Optional Adjustable Arms
- Weight Limit is 140kg Code #01030

- Seat Slide
- Ratchet Back
- Adjustable Arms Included

ALL PRICES EXCLUDE GST AND ARE SUBJECT TO CHANGE WITHOUT NOTICE • SOME ITEMS MAY REQUIRE ASSEMBLY EXPEDIA INSTALLATION SERVICE AVAILABLE • DELIVERY/FREIGHT APPLIES • PICK UP FROM WAREHOUSE - FREE

LARGE ERGONOMIC CHAIRS

Fabric Range



Now tested to



Level 6 "Severe Commercial"



Square Back Suitable for up to 130kg Code #06020

- High Back
- Suitable for up to 130kg Code #06021



Code #06023

Code #06022

ERGONOMIC MESH BACK CHAIRS



Aspire

- High Back Mesh Chair
- Lumbar Support
- Synchro Mechanism
- Adjustable Arms Included Code #06024

Blush

Mesh Black Chair with Grey Seat

10 YEAR

warranty

- Synchro-Dynamic Mechanism
- Seat Slide
- Synchronised Back Rest and Seat Pan Tilt Code #06025



Laara Mesh

- Heavy Duty Mesh Operator Chair
- Fully Ergonomic with Tension Control
- Seat Slide
 Ratchet Back
 Spider Base
- Adjustable Arms
- Black Only

Code #06026

Rave

- Fully Ergonomic
- Black Mesh Chair
- Seat Slide
- Ratchet Back
- Weight rating of 165kgs
 - Black Only
 - Code #06027

ERGONOMIC MESH BACK CHAIRS



Cobra

- Medium Back
- Infinite Lock Tilt
- **Polished Aluminium Base**
- Adjustable Arms Included
- Black Only Code #06028



Sleek

- Mesh Seat and Back
- Black Only
- Chrome Base and Arm
- Ideal Meeting Chair Code #06029





- Fully Ergonomic
- Adjustable Arms Extra
- Now Available in Soft PU \$175

EXECUTIVE CHAIRS



Maxwell Seating Range

- Black PU Leather
- Seat and Back Tilt with Multi-Lock
- Polished Aluminium Spider Base

High Back Medium Back Cantilever Vistor Code #06431 Code #06432 Code #06433



Palazzo - Leather

- Black Leather
- Adjustable Arms
- 4 Lever Ergonomic Mechanism
- Up to 140kg
 - Code #06036

Brixton Executive

- New Bigman Executive
- Generous Padding
- With Arms and Chrome Base
- Infinite Tilt Lock
- 130KG Load Rating
 Code #06037

Charisma High Back

- Adjustable Aluminium Arms
- High Density Foam
- Synchron Mechanism with 3 Locking Positions
- Black PU
- Weight Limit is 120kg
 - Code #01073

EXECUTIVE CHAIRS



Bondi Black Low Back

Adjustable Seat Height

Positions

Code #01060

Adjustable Seat and Back Angle

Knee Tilt Mechanism with 3 Locking

5 YEAR warranty



Bondi Black High Back

- Adjustable Seat Height
- Adjustable Seat and Back Angle
- Knee Tilt Mechanism with 3 Locking
 Positions

Code #01061



OYEAR warranty

Bondi Red Low Back

- Adjustable Seat Height
- Adjustable Seat and Back Angle
- Knee Tilt Mechanism with 3 Locking Positions

Code #01062



Bondi Red High Back

- Adjustable Seat Height
- Adjustable Seat and Back Angle
- Knee Tilt Mechanism with 3 Locking
 Positions

Code #01063



Bondi White Low Back

- Adjustable Seat Height
- Adjustable Seat and Back Angle
- Knee Tilt Mechanism with 3 Locking Positions

Code #01064



Bondi White High Back

- Adjustable Seat Height
- Adjustable Seat and Back Angle
- Knee Tilt Mechanism with 3 Locking
 Positions

Code #01065

warranty

MEETING CHAIRS



40

MEETING CHAIRS



Black Only
 Code #06051





Focus

- Black
- Chrome Frame
- Cantilever Base
 Code #06053



Monaco

- Mesh Back
- Black Fabric Seat
- Chrome Legs
 Black Arms Code #06054

SLED BASE CHAIRS





Also available with your choice of upholstery (lead time applies)



Seat Pad

Vegas Chairs

- Arms or No Arms
- Stackable

- Linking
- Seat & Back Cushion Option
- Tablet Arm Option





Code #06055



Seat & Back Pad

Seat Code #06056

Back Code #06057



Tablet Arm




With Arms Code #06059

SLED BASE CHAIRS



ALL PRICES EXCLUDE GST AND ARE SUBJECT TO CHANGE WITHOUT NOTICE • SOME ITEMS MAY REQUIRE ASSEMBLY EXPEDIA INSTALLATION SERVICE AVAILABLE • DELIVERY/FREIGHT APPLIES • PICK UP FROM WAREHOUSE - FREE

HOSPITALITY CHAIRS & STOOLS



Hospitality Chairs & Stools

ALL PRICES EXCLUDE GST AND ARE SUBJECT TO CHANGE WITHOUT NOTICE • SOME ITEMS MAY REQUIRE ASSEMBLY EXPEDIA INSTALLATION SERVICE AVAILABLE • DELIVERY/FREIGHT APPLIES • PICK UP FROM WAREHOUSE - FREE

HOSPITALITY CHAIRS & STOOLS

Stears State State	Skoda Chairs - Black or White Code: #06092	• Indoor Use
Pipee • Holds up to 150KG • White, Grey or Green	3 YEAR warranty	Tom Tom • Stackable • Black or White
Code: #06093 Code: #06093	be Dust Blue Fabric Code: #06097	

Hospitality Chairs & Stools

OASIS WORKSTATIONS

Colour Choices

Classic Beech Ironstone Red Cherry Ironstone





90° Corner Workstations - Drawers Extra

1200 x 1200 x 600 Code: #06098

1200 x 1500 x 600 Code: #06099

1200 x 1800 x 600 Code: #06100

1200 x 2100 x 600 Code: #06101 1500 x 1500 x 600 Code: #06102

1500 x 1800 x 600 Code: #06103

1500 x 2100 x 600 Code: #06104

1800 x 1800 x 600 Code: #06105 1800 x 1800 x 750 Code: #06106

2100 x 1800 x 600 Code: #06107

2100 x 2100 x 600 Code: #06108

*Drawers Extra



Lockable Filing Cabinets

3 Filing Drawers 990 x 465 x 600 Code: #06110

4 Filing Drawers 1300 x 465 x 600 Code: #06111

Ganglocked

46



Lockable Mobile Drawer Units

4 Drawer Code: #06112 2 Drawer / 1 File Code: #06113 2 File Drawers Code: #06114 Ganglocked



Lockable Mobile Drawer Unit

2 Drawer / 1 File Ironstone Only Code: #06115 Ganglocked

OASIS HOT DESKS & DRAWERS



Hot Desks - Drawers Extra

1800 x 900 Code #06116

1800 x 750 Code #06117

1500 x 750 Code #06118 1200 x 600 Code #06119 900 x 600 Code #06120





Hot Desk Returns - Drawers Extra

900 x 450 Code #06121 900 x 600 Code #06122 1200 x 600 Code #06123 *Drawers Extra



Desk Top Cowlings

1500 x 350 x 400 Code #06124 1800 x 350 x 400 Code #06125



Lockable Fixed Drawer Boxes

3 Drawers Code #06126 1 Drawer / 1 File Code #06127

3 Drawers (For Desk Returns) Code #06128



Colour Choices Classic Beech Ironstone Red Cherry Ironstone

OASIS ACCESSORIES

Desk Top Hutches

1200 x 1070 x 315 Code #06129 1500 x 1070 x 315 Code #06130 1800 x 1070 x 315 Code #06131

Add Hutches to any Credenza



Lockable Cupboard

1800 x 900 x 450 With 4 Internal Shelves Code #06137

Extra Shelves Available Code #06137S



Lockable Wall Unit

1800 x 900 x 450 Code #06138

20 Openings

Code #06132

Code #06132S

Extra Shelves Available Code #06138S For larger sizes add hutch to credenza



Open Bookcases

900 x 900 x 315 Code #06139 1200 x 900 x 315 Code #06140 1800 x 900 x 315 Code #06141 Extra Shelves Available Code #06142S



Ironstone or White No Lock Code #06143



Corner Lozenge

Convert Desk and Return to a keyboard corner Code #06144









Colour Choices

Red Cherry

Ironstone

Ironstone

1200 x 730 x 450 Code #06134 1500 x 730 x 450 Code #06135 1800 x 730 x 450 Code #06136 Lockable

OASIS TABLES



Ranger - Mobile Flip Top Tables

1500 x 750 Code #06145 1800 x 750 Code #06146 Classic Beech, Red Cherry, Folkstone Grey or White



Break-Out Folding Table

2400 x 1000 x 743 18mm Thick Top Code #06149 Black and Polished Aluminium Frame Woodgrain Wenge or White



Busy - Mobile Flip Top Tables

Classic Beech, Red Cherry, Folkstone

1500 x 750

Code #06147 1800 x 750

Code #06148

Grey or White

Boardroom Table - Black Spider Frame

1800 x 900 Code #06150 2400 x 1200

3 YEAR warranty

Code #06151

3200 x 1200 - 2 Piece Top Code #06152

Classic Beech, Red Cherry or White



2400 x 1200 Code #06153 Rectangular Shaped Top Classic Beech, Red Cherry or White



Boardroom Table - 3200

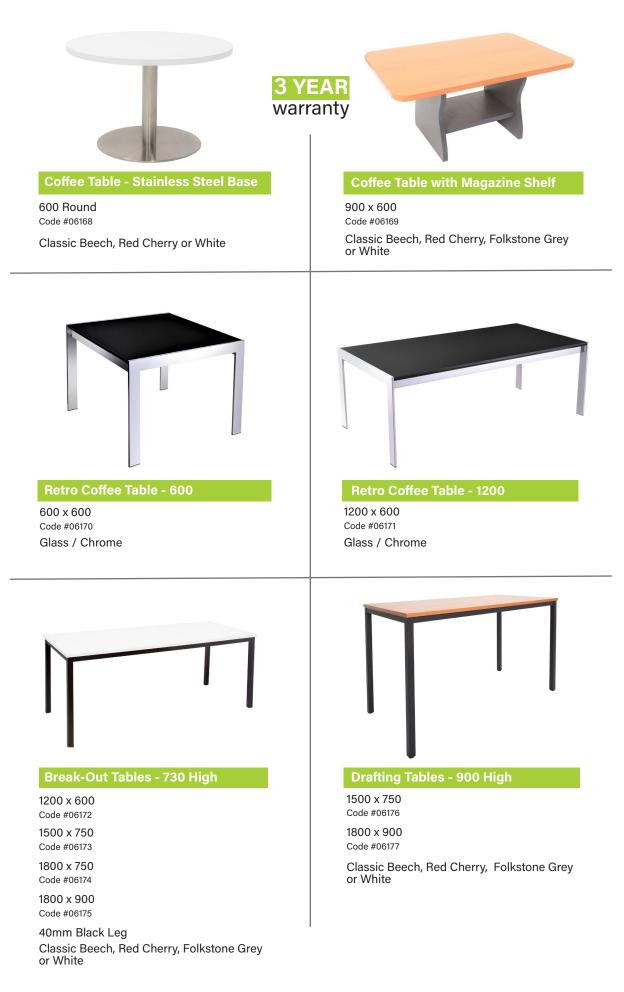
3200 x 1200 Code #06154 Rectangular Shaped 2 Piece Top Classic Beech, Red Cherry or White

OASIS TABLES

Oasis Tables



OASIS TABLES







Fully Assembled "Ready to Use" 'E Zero Environmentally Friendly Board'

Complete Storage System



Single Stack

- 1200 W x 360 D x 485 H 1500 W x 360 D x 485 H 1800 W x 360 D x 485 H *Does not include Pinboard
- Code #06178 Code #06179 Code #06180



1200 W x 360 D x 853 H 1500 W x 360 D x 853 H 1800 W x 360 D x 853 H

Code #06181 Code #06182 Code #06183

*Does not include Pinboard *Does not include Document Box



Triple Stack

1200 W x 360 D x 1220 H Code #06184 1500 W x 360 D x 1220 H Code #06185 1800 W x 360 D x 1220 H Code #06186

*Does not include Pinboard *Does not include Document Box



Triple Stack with Doors

1200 W x 360 D x 1250 H Code #06187 1500 W x 360 D x 1250 H Code #06188 1800 W x 360 D x 1250 H Code #06189

*Does not include Pinboard



A4 Doc Box

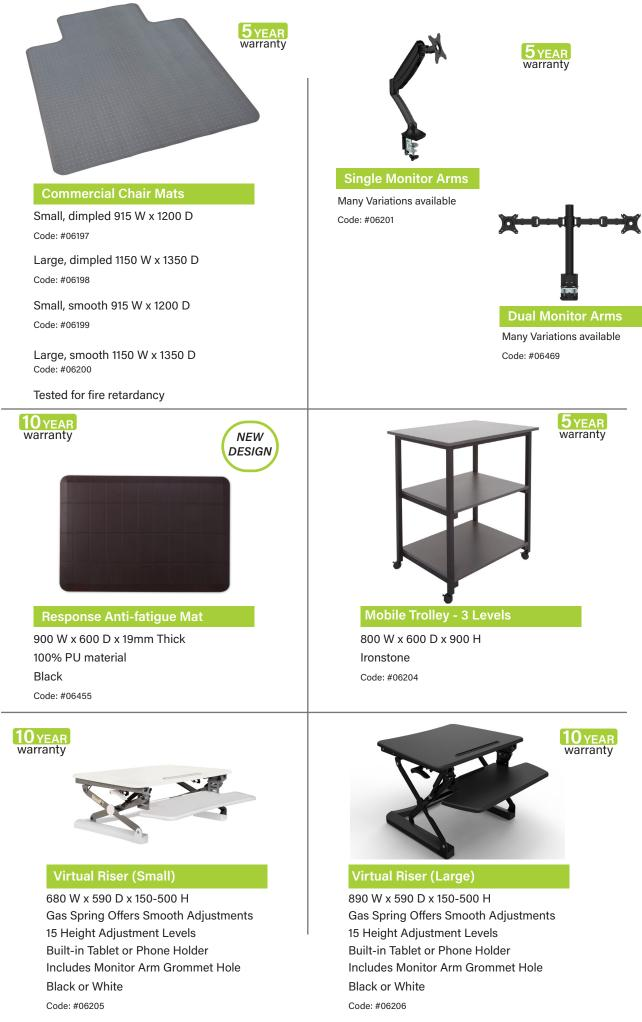
286 W x 320 D x 348 H Code #06190

4 Adjustable Shelves

Pinboards

1200 W x 465 H Code #06191 1500 W x 465 H Code #06192 1800 W x 465 H Code #06193

ACCESSORIES



ALL PRICES EXCLUDE GST AND ARE SUBJECT TO CHANGE WITHOUT NOTICE · SOME ITEMS MAY REQUIRE ASSEMBLY EXPEDIA INSTALLATION SERVICE AVAILABLE · DELIVERY/FREIGHT APPLIES · PICK UP FROM WAREHOUSE – FREE

ACCESSORIES



Flipchart Standard

- 1000 x 700 (Board Size)
- Height adjustable up to 1860mm
- Telescopic legs
- Magnetic whiteboard surface
- Adjustable flipchart pad hooks
- Strong metal stay for added stability
- Dry wipe surface
- Built in pen shelf
 Code: VFC001



Magnetic Glass Flipchart

- 1000 x 700 (Glass Size)
- Height Adjustable from 1550 to 1920
- Magnetic glassboard surface
- Adjustable flipchart pad hooks
- Dry wipe surface
- 25 Surface Warranty
 Code: VGF800



- 1000 x 680 (Board Size)
- Height Adjustable (extends from 1550-1920)
- Locking Castors
- Magnetic Whiteboard Surface
- Adjustable Flipchart Pad Hooks
- 2 Side Arms to Hang Paper (Left & Right)
- Dry Wipe Surface
- Built in Pen Shelf
 Code: VFC002



Flipchart Universal

- 862 x 660 (Board Size)
- For presentations on the go
- Portable flipchart & whiteboard stand
- Adjust height to stand on floor or desktop
- Folds down into compact size
- Optional carry bag available Code: VFC003

ACCESSORIES



Brochure Stand

- 1440 H x 300 W x 300 D
- 5 Angled Metal Shelves
- White Powder coated
- Solid Base to Prevent Tipping
- Fully assembled
 Code: #06650



Corporate Lectern

- 1200 H x 600 W x 450 D
- Black Powder Coated Steel Stand and Black Melamine Shelves
- 4 Castors (2 Locking)
- Second Shelf for Storage
- Bonus Detachable Battery Powered
 LED Light no wires

5 YEAR warranty

Code: VL0001

*Requires Assembly



5 YEAR warranty

Ease iPad Table

- 600 H x 280 W x 380 D
- Powdercoat Frame
- Slides under lounges
- Convenient surface
- Top Options: White or Natural Oak
- Frame Options: White or Black Code: #06670



Blossom Range

- 1940 H x 395 W x 210 D Per Stand
- Vertical Gardens Put a touch of nature into your rooms
- 8 x 150mm Round Pots Included
- 20KG of Polished Stones Included
- Plants not Included
- Available in White or BlackNo Assembly Required

Code #06006

BOSTON BEECH RANGE











ALL PRICES EXCLUDE GST AND ARE SUBJECT TO CHANGE WITHOUT NOTICE · SOME ITEMS MAY REQUIRE ASSEMBLY EXPEDIA INSTALLATION SERVICE AVAILABLE · DELIVERY/FREIGHT APPLIES · PICK UP FROM WAREHOUSE – FREE



	BOSTON LEG SILVER	BOSTON LEG WHITE	BOSTON LEG BLACK	T LEG SILVER
	90° CC	ORNER WORKSTATIO	JNS	
1800 x 1200 x 700 Code #06227	\$POA	\$POA	\$POA	\$POA
1500 x 1500 x 700 Code #06228	\$POA	\$POA	\$POA	\$POA
1800 x 1500 x 700 Code #06229	\$POA	\$POA	\$POA	\$POA
1800 x 1800 x 700 Code #06230	\$POA	\$POA	\$POA	\$POA
		HOT DESKS		
1200 x 700 Code #06231	\$POA	\$POA	\$POA	\$POA
1500 x 700 Code #06232	\$POA	\$POA	\$POA	\$POA
1800 x 700 Code #06233	\$POA	\$POA	\$POA	\$POA

		HOT DESK & RETURN		
1800 x 700/1100 x 600 Code #06234	\$POA	\$POA	\$POA	\$POA

Choose from a range of different leg options BOSTON LEG SILVER BOSTON LEG WHITE BOSTON LEG BLACK T LEG SILVER

BOSTON BEECH RANGE ACCESSORIES



Desk Top Hutches

1200W x 1070H x 315D Code: #06235 1800W x 1070H x 315D Code: #06236 Add Hutches onto tops of Credenzas



Lockable Cupboard

1800H x 900W x 450D 4 Internal Shelves Lockable Code: #06238 7 YEAR warranty



Lockable Mobile Drawer Unit

2 Drawers / 1 File Ganglocked Code: #06237



Lockable Credenzas

1200W x 730H x 450D Code: #06239

1800W x 730H x 450D Code: #06240

Lockable



Open Bookcases

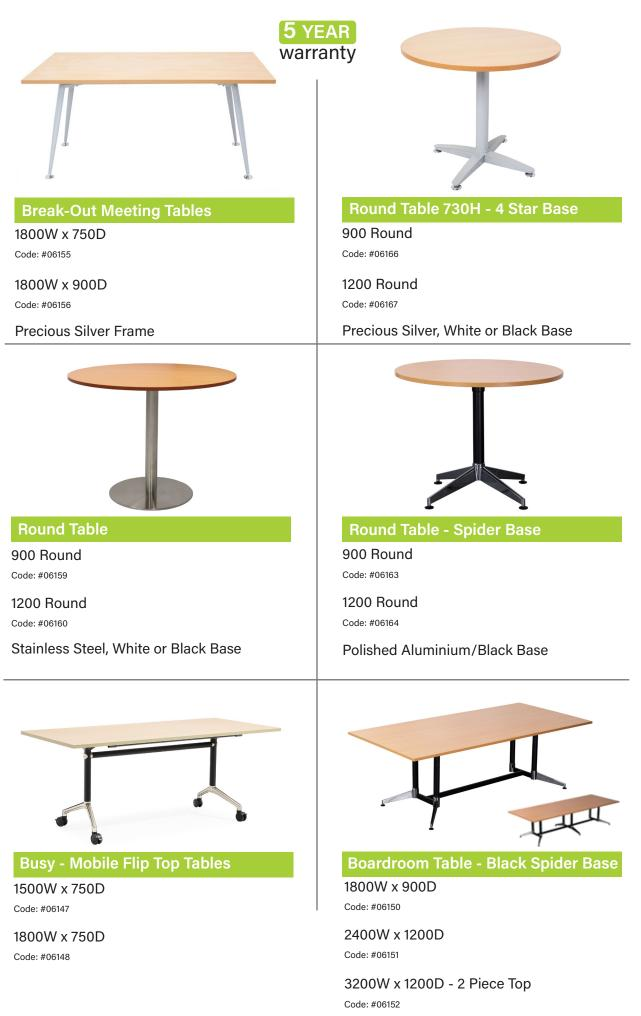
1200H x 900W x 315D

Code: #06241


1800H x 900W x 315D

Code: #06242

BOSTON BEECH RANGE TABLES



BOSTON WHITE RANGE



Hot Desk & Return - Boston Leg Black

Hot Desks - Boston Leg Silver

ALL PRICES EXCLUDE GST AND ARE SUBJECT TO CHANGE WITHOUT NOTICE • SOME ITEMS MAY REQUIRE ASSEMBLY EXPEDIA INSTALLATION SERVICE AVAILABLE • DELIVERY/FREIGHT APPLIES • PICK UP FROM WAREHOUSE - FREE

Boston White Range



TIT

	BOSTON LEG SILVER	BOSTON LEG WHITE	BOSTON LEG BLACK	T LEG SILVER
	90° CC	ORNER WORKSTATIO	ONS	
1800 x 1200 x 700 Code #06227	\$POA	\$POA	\$POA	\$POA
1500 x 1500 x 700 Code #06228	\$POA	\$POA	\$POA	\$POA
1800 x 1500 x 700 Code #06229	\$POA	\$POA	\$POA	\$POA
1800 x 1800 x 700 Code #06230	\$POA	\$POA	\$POA	\$POA
		HOT DESKS		
1200 x 700 Code #06231	\$POA	\$POA	\$POA	\$POA
1500 x 700 Code #06232	\$POA	\$POA	\$POA	\$POA
1800 x 700 Code #06233	\$POA	\$POA	\$POA	\$POA

		HOT DESK & RETURN		
1800 x 700/1100 x 600 Code #06234	\$POA	\$POA	\$POA	\$POA

Choose from a range of different leg options BOSTON LEG SILVER BOSTON LEG WHITE BOSTON LEG BLACK T LEG SILVER

BOSTON WHITE RANGE ACCESSORIES

7 YEAR warranty



Desk Top Hutches

1200W x 1070H x 315D ^{Code: #06235} 1800W x 1070H x 315D

Code: #06236 Add Hutches onto tops of Credenzas



Lockable Cupboard

1800H x 900W x 450D 4 Internal Shelves Lockable Code: #06238



Lockable Mobile Drawer Unit

2 Drawers / 1 File Ganglocked Code: #06237



Lockable Credenzas 1200W x 730H x 450D

Code: #06239

1800W x 730H x 450D Code: #06240

Lockable



Open Bookcases

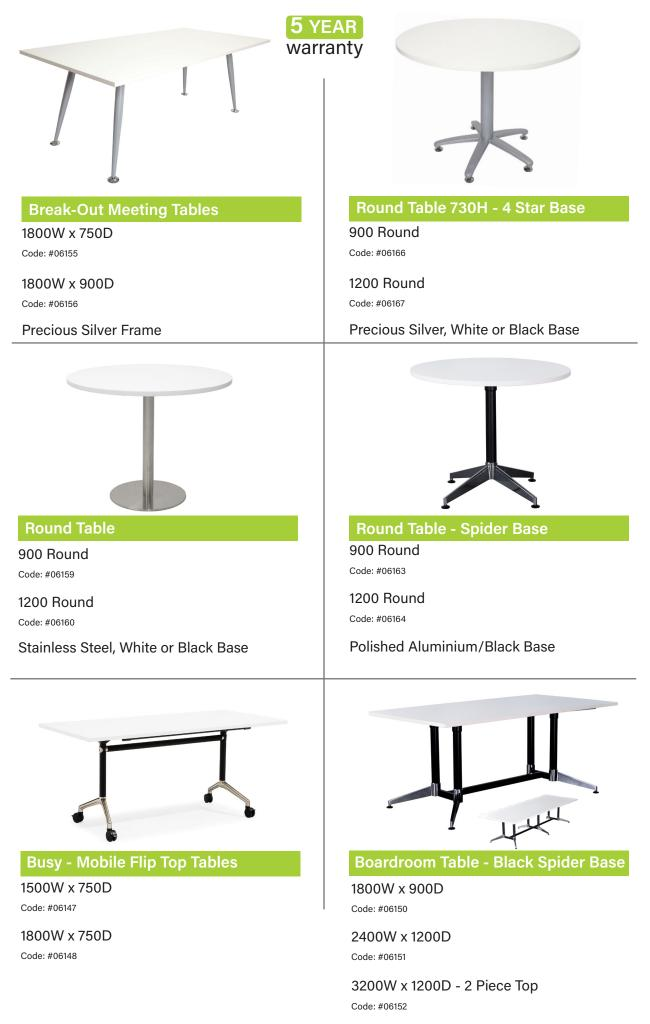
1200H x 900W x 315D

Code: #06241

1800H x 900W x 315D

Code: #06242

BOSTON WHITE RANGE TABLES



RISE ELECTRIC HEIGHT & MANUAL DESKS

Hot Desk

Rise Electric Height & Manual Desks

- Desk Height 620-1250mm .
- Easy height adjustment with up and down buttons for control
- Memory controller included as standard, saves 3 heights
- Controller displays height in MM .
- Max speed 38mm per second
- 3 Stage legs with dual motors
- Built in anti-collision mechanism

With Cable Entry Holes:

With Scalloped Edge:

Weight Capacity 125kg

1200W x 700D Code: #06442

1500W x 700D Code: #06443

1800W x 700D Code: #06444

1200W x 750D Code: #06445

1500W x 750D Code: #06446

1800W x 750D Code: #06447



Frame	Choices
White	
Black	



Manual Height Hot Desks

- Desk Height 715-1015 mm
- Maximum Load 100kg .
- Fold away handle when not in use
- Easy and smooth to operate height adjustment .
- White Powdercoated Frame

1200W x 700D Code: #06448

1500W x 700D Code: #06449 1800W x 700D Code: #06450



warranty



Top Choices







RECEPTION COUNTERS



ALL PRICES EXCLUDE GST AND ARE SUBJECT TO CHANGE WITHOUT NOTICE • SOME ITEMS MAY REQUIRE ASSEMBLY EXPEDIA INSTALLATION SERVICE AVAILABLE • DELIVERY/FREIGHT APPLIES • PICK UP FROM WAREHOUSE – FREE

SUMMIT FILING CABINETS & CUPBOARDS

Summit Heavy Duty

'Anti-Tilt Mechanism'



Summit Cupboards



2000H Metal Cupboard

2000H x 910W x 450D **Includes 4 Shelves** Flush Lock with 2 Keys **Fully Assembled** Code: #06287



1830H Metal Cupboard

1830H x 910W x 450D **Includes 3 Shelves** Flush Lock with 2 Keys **Fully Assembled** Code: #06288



	Choices
our	CINNICAS
U ui	

Colour Choices





1015H Metal Cupboard

1015H x 910W x 450D **Includes 2 Shelves** Flush Lock with 2 Keys **Fully Assembled** Code: #06289

SUMMIT MOBILE DRAWERS & CADDIES

10 _{YEAR} warranty	
Metal Mobile Pedestal	2 Pencil Drawers and 1 File Drawer
 610H x 460W x 472D Fifth Wheel for Stability Code: #06290 	 Ball Bearing Runners Flush Drawer Fronts Precious Silver, White, Graphite Ripple or Black
	*Seat Cushion (Optional Extra) 10YEAR warranty
Left Hand	Right Hand
Mobile Caddies	(Optional Extra - Seat Cushion)
 1050W x 460D x 570H Tan Fully Lockable Sea 	 nbour Door LHS or RHS at Cushion Available (Optional Extra) nbour Door Section with Centre Shelf Flush Drawer Fronts Ideal for Hot Desks or as a Desk Return
Description	APProved a series of the serie
2-Tone Slimline Mobile Drawer U	nit Slimline Mobile Drawer Units
580H x 300W x 535D Combine White and Black Powdercoated Finish _{Code: #06292}	610H x 300W x 472D Ideal for smaller Workstations for extra leg room White or Black _{Code: #06293}
ALL PRICES EXCLUDE GST AND ARE SUBJ	ECT TO CHANGE WITHOUT NOTICE • SOME ITEMS MAY REQUIRE ASSEMBLY

SUMMIT LOCKERS



1 Door Locker

1830H x 305W x 455D Code: #06294 1830H x 380W x 455D

1830H X 380VV X 455 Code: #06295

- Vented Doors for Ventilation
- 305W in Silver and White
- 380W in Silver Only



2 Door Locker


1830H x 305W x 455D Code: #06297 1830H x 380W x 455D Code: #06298

- Vented Doors for Ventilation
- 305W in Silver and White
- 380W in Silver Only



Colour Choices

Silver Grey





30° Sloping Tops for 305 Wide Lockers



Available with Shelf and Coat Rail

IUYEAR warranty

Colour Choices

Silver Grey

White





2 Door Split Locker

1830H x 380W x 455D Code: #06301

- Allows 2 Hanging Spaces
- Vented Doors for Ventilation
- Available in Silver Only



4 Door Locker

1830H x 305W x 455D Code: #06299

1830H x 380W x 455D Code: #06300

- Vented Doors for Ventilation
- 305W in Silver and White
- 380W in Silver Only

SUMMIT LOCKERS & WARDROBE



*Image shows 2 Units (800 Wide each) Side by Side

Office Locker

1375H x 800W x 486D Code: #06477

Colour Choice





- Space Efficient Storage System for Offices
- 6 Lockable Individual
 Compartments per Unit
- Removable Shelf per Locker
- Mail Slot on Each Door
- Name Holder Fitted to Each Door
- 4 Easy Adjustable Leveling Feet
- Unit Finished in Powdercoat





Lockable Wardrobe

1830H x 910W x 450D Code: #06302

Colour Choice

Silver Grey



- Lockable Swing Door Wardrobe
- Hanging Rail and 3 Shelves
- 4 Separate Storage Compartments
- Fully Lockable
- Supplied with 2 Keys



SUMMIT TAMBOUR CUPBOARDS

- Easy Glide Track
- Adjustable Feet for Leveling
- Lockable 2 Keys (Master Series)
- Fully Riveted for Additional Strength
- Magnetic Anti Slam Rail Keeps Doors Closed
- 40KG Weight Rating per Shelf



Colour Choices

White

Black



Tambour Door Cupboard

1980H x 900W x 473D Code: #06306 1980H x 1200W x 473D Code: #06307

5 Shelves Included

Tambour Door Cupboard

1200H x 900W x 473D Code: #06308 1200H x 1200W x 473D Code: #06309

2 Shelves Included





Tambour Door Cupboard

1015H x 900W x 473D Code: #06310 1015H x 1200W x 473D Code: #06311

2 Shelves Included

SUMMIT ADDITIONAL FEATURES





Colour Choices

White Black

Planter Box

- Use on top of Tambour Door Units or Lateral Filing Cabinets
- 900W x 473D x 230H
 Code: #06466
- 1200W x 473D x 230H
 Code: #06467
- Space for 3 x 200mm Plant Pots (Plants and Pots not Included)
- Drip Tray Incorporated



Plain Shelf

- For use in Tambour Door Units only
- Shelf to Suit 900 Wide Unit Code: #06468
- Shelf to Suit 1200 Wide Unit Code: #06469
- Easy to Install Clips Supplied
- Easy to Adjust to Different Heights



Roll Out Filing Frame

- For use in Tambour Door Units only
- Suits 900 Wide Unit (1 Row of Foolscap Files) Code: #06470
- Suits 1200 Wide Unit (2 Rows of Foolscap Files) Code: #06471
- Store Foolscap Files and Roll Out for Easy Access
- Anti Tilt Device When Using Multiple Frames



Pull Out Shelf

- For use in Tambour Door Units only
- Shelf to Suit 900 Wide Unit Code: #06472
- Shelf to Suit 1200 Wide Unit Code: #06473
- Shelf Slides Out for Easy Operation to Find or Work on Files
- Available in White Only



Slotted Shelf with Dividers

- For use in Tambour Door Units only
- Shelf to Suit 900 Wide Unit Code: #06474
- Shelf to Suit 1200 Wide Unit Code: #06475
- Accepts Separate Slotted Shelf Dividers
- Shelf Dividers (Pack of 5)
 Code: #06476
- Rear Support for Dividers
- Reinforced Shelf for Additional Strength
 and Stability
- Great for Dividing Documents/Folders
- Holds Folders Vertically

SUMMIT LATERAL FILING CABINETS





- **Riveted Construction**
- Anti-Tilt Locking

.

- Ball Bearing Runners
- 2 Rows of Foolscap Files

Colour Choices

White	
Black	
Black	
Black	
Black	

4 Drawers

1321H x 900W x 473D Code: #06304

3 Drawers

1016H x 900W x 473D Code: #06303





2 Drawers

705H x 900W x 473D

Code: #06305

VISUAL & ACOUSTIC PRODUCTS CONTENTS PAGE

XR Whiteboards	74
Term Planners & Music Boards	75
Mobile Tablet Whiteboards Combi Whiteboard & Feltboard	76
Vertical Sliding Whiteboard Magnetic Glassboards	77
Height Adjustable Lectern/Desk Communicate Room Divider	78
Mobile Huddle Double Whiteboard	79
XR Corkboards & XR Pinboards Combi Whiteboard & Corkboard	80
Mobile Room Dividers Acoustic Screens	81
Fast Range & Standard Range Acoustic Pinboards	82-85
Peel 'N' Stick Wall Tiles	86
Noticeboards	87



XR STANDARD WHITEBOARD

Pen Tray Included

Code	Size (mm)
#06339	900W x 600H
#06340	1200W x 900H
#06341	1200W x 1200H
#06342	1500W x 900H
#06343	1500W x 1200H
#06344	1800W x 900H
#06345	1800W x 1200H
#06346	2100W x 900H
#06347	2100W x 1200H
#06348	2400W x 1200H



XR PORCELAIN WHITEBOARD

Pen Tray Included

Code	Size (mm)
#06349	900W x 600H
#06350	1200W x 900H
#06351	1200W x 1200H
#06352	1500W x 900H
#06353	1500W x 1200H
#06354	1800W x 900H
#06355	1800W x 1200H
#06356	2100W x 1200H
#06357	2400W x 1200H
#06358	3000W x 1200H
#06359	3600W x 1200H



5 YEAR warranty



'Lifetime Surface Warranty'

XR MOBILE WHITEBOARD



5 YEAR warranty

Double Sided Mobile Pivoting Whiteboard

Code	Size (mm)
#06360	1200W x 900H
#06361	1500W x 900H
#06362	1500W x 1200H
#06363	1800W x 900H
#06364	1800W x 1200H

*Requires Assembly

XR MOBILE PORCELAIN WHITEBOARD



Double Sided Mobile Pivoting Porcelain Whiteboard

Code	Size (mm)
#06365	1200W x 900H
#06366	1500W x 1200H
#06367	1800W x 1200H

'Lifetime Surface Warranty'

*Requires Assembly

TERM PLANNERS

						_	_			т	FR	MD			D														
	TERM PLA TERM 1 TERM 2									VEIONCHER											CHRIT			0					
WEEK	MON	TUE	WED	тни	FRI	SAT	MON	TUE	WED	тни	FRI	SAT	MON	TUE	WED	THU	FRI SAT MON THE WED THIS FOR ALL										\cap	-	-
1			-			-							mon	TOE	WED	ino	FRI	SAT	MON	TUE	WED	THU	FRI	SAT	WEEK			.01	
2			-			-	-	-	-																1)-g	101	
															_										2		$\sqrt{1}$, nl	R
3																									3	4)- A	an	0
4																					-				4	at	100		/
5																	-								5			/	
6																					1								
7																					_					TERM	I PLANN	ER	
8	_				-																-	w	eek	P	Monda	y Tuesda	y Wednesday	Thursday	Frida
9																					-		1					linerouty	Thua
10																					-		2						
11																							3						
															-								4						
																							5						

- No school can be without one
- 4 school terms divided into 11 weeks or single school term divided into daily/weekly intervals for quick and easy reference
- Laminated graphic surface with permanent lines. 3 sizes available
- 2 x Finepoint erasable markers included
- Magic Wipe cleaning cloth included

Code	Description	Size (mm)
VDT001	School Planner 4 Term	1200W x 900H
VDT002	School Planner 4 Term	1500W x 1200H
VDT003	School Planner 4 Term	2400W x 1200H
VDT100	School Planner 1 Term	1200W x 900H

6 7


8

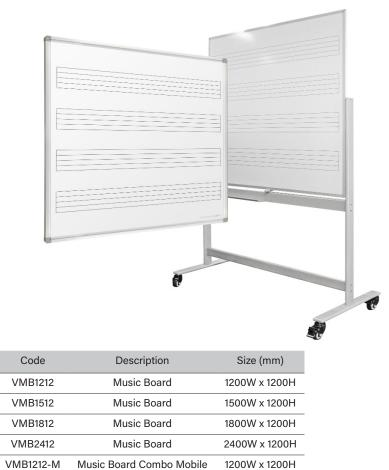
10

11

MUSIC BOARD

- Permanently ruled with 4 music staves
- Magnetic drywipe surface
- Pen tray with red, blue and black markers included
- Mobile music board is one side music board while the other side is a plain porcelain whiteboard





1800W x 1200H

VMB1812-M	N
*Requires Assem	bly

Music Board Combo Mobile

MOBILE TABLET WHITEBOARD

- Holds 12 individual double sided 300 x 450mm whiteboard tablets
- Ideal for STEM education, collaboration and brainstorming
- Whiteboard mobile: 1000 x 1000mm, hold 6 tablets per side
- Tablets feature rounded grey moulded plastic edges with carry handle and a light permanent grid on one side
- Mobile whiteboard features a built-in pen tray and locking castors

Code	Description
VM1010-T	Mobile tablet whiteboard with 12 tablets
WT4530	Individual 300 x 450mm whiteboard tablet

*Requires Assembly





COMBI WHITEBOARD & FELTBOARD

- UNIQUE Whiteboard one side, Grey felt pin-able board the other
- PRACTICAL & VERSATILE -Ideal solution for Primary Schools, Early education, Anywhere you need to hang posters and use a whiteboard, Saves wall space

Code	Description					
VM1290C	1200 x 900					
VM1512C	1500 x 1200					

*Requires Assembly

- Tubular steel construction in Pearl Silver
 Powder Coated Finish
- Pivots 360 with a Unique Locking Mechanism
- Full Length Pen Tray
- Strong Lockable Castors
- Grey felt pin-able board





ASPIRE VERTICAL SLIDING WHITEBOARD

- 2 double sided 1200 x 900mm whiteboards, a total of four writing surfaces
- 2 surfaces are porcelain and 2 surfaces are commercial magnetic
- So easy to use...Boards glide up and down with a safety system that prevents any unexpected sliding - never 'falls down'
- Strong steel stand, epoxy coated black
- Tested 10,000 times

Code	Description	Size (mm)
SMV1290	Vertical Sliding Mobile	1200H x 900W

*Requires Assembly



more writing less space

LUMIÉRE MAGNETIC GLASSBOARDS

- Designed to blend seamlessly with any décor, the eco friendly brilliant white and ultra clear glass boards simply communicate, naturally.
- CONTEMPORARY alternative to traditional whiteboards highlighted by the translucency and elegance of premium glass
- **QUALITY** toughened safety glass, non-porous surface will not ghost or stain and works with standard dry-erase markers
- **FRAMELESS** tempered glass is borderless to create clean lines, uncluttered and ultra modern appearance
- FIXTURES white fixtures compliment the white glassboard, silver highlight the black glassboard floating the board 20mm off the wall
- STARPHIRE GLASS is completely clear as most of the iron oxides have been removed - helps eliminate colour distortion

Code	Size (mm)
VGB9060	900W x 600H
VGB1260	1200W x 600H
VGB1290	1200W x 900H
VGB1212	1200W x 1200H
VGB1590	1500W x 900H
VGB1512	1500W x 1200H
VGB1812	1800W x 1200H
VGB2112	2100W x 1200H
VGB2412	2400W x 1200H





HEIGHT ADJUSTABLE LECTERN / DESK

Two tables in one and height adjustable. Unique pneumatic gas lift operation with foot release pedal tested to over 10,000 cycles. Table top can be tilted to various angles to provide a lectern that can be easily raised or lowered. Flat it provides a perfect small desk for exams or note taking. Perfect for schools, educational facilities or conferences.

- Height adjustable from 750 1120mm
- Table top section is 650 x 400mm
- 40mm lockable castors


Code	Description
BRL100	650W x 400D x 750-1120H

*Requires Assembly

IIIIII

COMMUNICATE ROOM DIVIDER

- Functional and very versatile room dividers
- Create any workspace, meeting area required
- Units can be linked together, form any shape link as many units as you like with optional connector kit
- Available in either double sided magnetic whiteboard one side, charcoal pin-able fabric board the other or double sided - magnetic whiteboard
- Large lockable 90mm castors
- Supplied with 2 adjustable flipchart hooks and 150mm magnetic pen tray



*Requires Assembly



-Xfremely Versatile

MOBILE HUDDLE DOUBLE WHITEBOARD

Multi functional Mobile Whiteboard Wall - Perfect for Future Focused Learning Environments

Easily movable double sided magnetic whiteboard with storage that is split into two, making it perfect for shared and adaptable learning environments. Each end has two adjustable shelves giving 8 compartments in total for storage.

- Easy pull handle on either end and four large easy glide castors with 2 lockable
- Two adjustable shelves each end with one fixed
- Dimensions: 840 D x 374 W x 1800 H

Code	Description	Size (mm)
HUD180	Mobile Huddle Double Whiteboard	840D x 374W x 1800H

*Requires Assembly



XR CORKBOARDS



Wall Mounted Corkboard

.

- Concealed Corner Fixing
- Suitable for Pins or Stickers

Code	Size (mm)
#06319	900W x 600H
#06320	1200W x 900H
#06321	1200W x 1200H
#06322	1500W x 900H
#06323	1500W x 1200H
#06324	1800W x 900H
#06325	1800W x 1200H
#06326	2400W x 1200H



XR PINBOARDS





- Wall Mounted Pinboard
- Concealed Corner Fixing
- Includes Pins
- Available in Blue or Grey Fabric

Code	Size (mm)
#06327	900W x 600H
#06328	1200W x 900H
#06329	1200W x 1200H
#06330	1500W x 900H
#06331	1500W x 1200H
#06332	1800W x 900H
#06333	1800W x 1200H
#06334	2400W x 1200H



COMBI WHITEBOARD & CORKBOARD



- Single sided board: 1/2 Magnetic Whiteboard, 1/2 Corkboard
- Practical and Versatile
- Aluminium Frame with Concealed Fixings
- Magnets Supplied

Code	Size (mm)
VCB9060	900 x 600
VCB1290	1200 x 900

MODULO 'T' LEGS

- Fixed frame double sided pinboard
- Powdercoated steel stand with 'snap in' fittings
- Pinboards made with aluminium frame and in Autex velour fabric Velcro and pin receptive
- Colours: Autex Lime, Sanz, Koala, Blue

Code	Size (mm)
MPB1590A	1500H x 900W
MPB1512A	1500H x 1200W
MPB1810A	1800H x 1000W

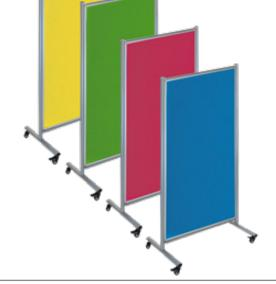
*Requires Assembly

- Overall Size: 1500H x 900W Pinboard Size: 1450H x 850W
- Overall Size: 1500H x 1200W Pinboard Size: 1450H x 1150W
- Overall Size: 1800H x 1000W Pinboard Size: 1750H x 950W



MOBILE PINBOARD ACOUSTIC ROOM DIVIDER

- Double sided pin-able screen available in stylish Velcro friendly Autex smooth velour fabric
- Tough powder coated frame with durable locking castors
- Overall Size: 1895 High x 1085 Wide x 600 Deep
- Pinboard Size: 1660 High x 1020 Wide x 50 Deep
- Choose from 40 colours Colour Chart Page 86 (Please note: lead times may apply)



Colour Choices

Blue

 Code
 Size (mm)

 MDP1810A
 1895H x 1085W

*Requires Assembly

DYNAMIC ACOUSTIC SCREENS

- · Free standing dividing office panels
- Pinnable fabric with black pvc edging
- Silver freestanding feet

Code	Size (mm)
#06335	1500L x 1500H
#06336	1800L x 1500H
#06337	1500L x 1800H
#06338	1800L x 1800H

*Requires Assembly




5 YEAR

warranty

...from our FAST Range

WRAPPED PINBOARDS

Acoustic, Pin-able and Velcro Acceptable



Wrapped Fast Range Colours only: Koala, Granny Smith & Electric Blue

Fast Ran	ge Wrapped
Code	Size (mm)
WAPB99F	900W x 900H
WAPB129F	1200W x 900H
WAPB1212F	1200W x 1200H
WAPB1512F	1500W x 1200H
WAPB189F	1800W x 900H


*Price shown applies to Wrapped Fast Range colours only - Koala, Granny Smith & Electric Blue

- \checkmark Acoustic
- **√ Pin-able & Velcro Acceptable**
- $\sqrt{}$ Custom sizes available (\$POA)
- \checkmark Additional 37 Colours to choose from (\$POA)
- √ Supplied with Fully Concealed fixing brackets
- √ 100% Australian Made

...from our FAST Range



Acoustic, Pin-able and Velcro Acceptable



Aluminium Framed Fast Range Colours only: Koala, Granny Smith & Electric Blue

Fast Range Al	uminium Framed		Fast Range Aluminium Framed	
Code	Size (mm)		Code	Size (mm)
AAPB99F	900W x 900H	-	AAPB1812F	1800W x 1200
AAPB129F	1200W x 900H	-	AAPB2112F	2100W x 1200
AAPB1212F	1200W x 1200H	-	AAPB2412F	2400W x 1200
AAPB1512F	1500W x 1200H	- 	AAPB3012F	3000W x 1200
AAPB189F	1800W x 900H	-	AAPB3612F	3600W x 1200


*Price shown applies to Aluminium Framed Fast Range colours only - Koala, Granny Smith & Electric Blue

- \checkmark Acoustic
- **√ Pin-able & Velcro Acceptable**
- √ Custom sizes available (\$POA)
- \checkmark Additional 37 Colours to choose from (\$POA)
- \checkmark Supplied with Fully Concealed fixing brackets
- √ 100% Australian Made

...from our STANDARD Range

WRAPPED PINBOARDS 900H & 1200H

Acoustic, Pin-able and Velcro Acceptable



40 Vibrant Colours (Colour Chart Page 86) Supplied with Fully Concealed fixing brackets

Standa	ard 900H
Code	Size (mm)
WAPB99	900W x 900H
WAPB129	1200W x 900H
WAPB159	1500W x 900H
WAPB189	1800W x 900H
WAPB219	2100W x 900H
WAPB249	2400W x 900H
WAPB309	3000W x 900H
WAPB369	3600W x 900H

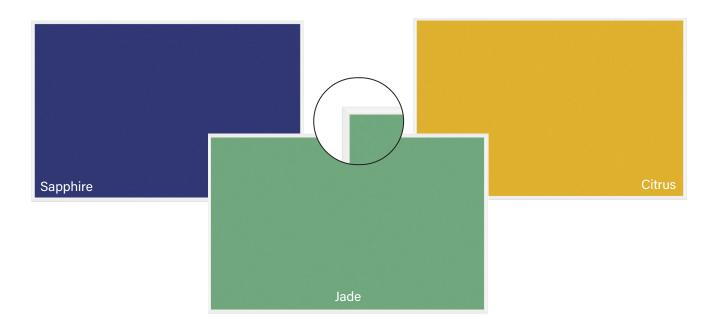
ard 1200H
Size (mm)
900W x 1200H
1200W x 1200H
1500W x 1200H
1800W x 1200H
2100W x 1200H
2400W x 1200H
3000W x 1200H
3600W x 1200H

- \checkmark Acoustic
- ✓ Pin-able & Velcro Acceptable
- √ Custom sizes available (\$POA)
- $\sqrt{}$ 40 Vibrant Colours to Choose from (Colour Chart page 86)
- √ 100% Australian Made

...from our STANDARD Range

ALUMINIUM FRAMED PINBOARDS 900H & 1200H

Acoustic, Pin-able and Velcro Acceptable



40 Vibrant Colours (Colour Chart Page 86) Supplied with Fully Concealed fixing brackets

Stan	dard 900H
Code	Size (mm)
AAPB99	900W x 900H
AAPB129	1200W x 900H
AAPB159	1500W x 900H
AAPB189	1800W x 900H
AAPB219	2100W x 900H
AAPB249	2400W x 900H
AAPB309	3000W x 900H
AAPB369	3600W x 900H

- √ Acoustic
- \checkmark $\,$ Pin-able & Velcro Acceptable
- √ Custom sizes available (\$POA)
- $\sqrt{}$ 40 Vibrant Colours to Choose from (Colour Chart page 86)
- $\sqrt{100\%}$ Australian Made

ACOUSTIC PRODUCTS - PEEL 'N' STICK TILES

- Acoustic, Pin-able and Velcro Acceptable
- Individual Tile Size 600mm x 600mm
- Each Box Contains 6 Tiles One Colour per Box

Code	Size (mm)
#06368	600 x 600

- Tile Size:
- 600mm x 600mm
- Thickness: 10 12mm
- Tiles per Box: 6 tiles



*Indicative Image - Additional Curve Template Required










Please Note: Colours depicted in this brochure are subject to the printing process. Swatches available on request

WRAPPED NOTICEBOARDS

WRAPPED NOTICEBOARDS

Velcro Acceptable ONLY





Code	Size (mm)
WNBV129	1200W x 900H
WNBV159	1500W x 900H
WNBV189	1800W x 900H
WNBV219	2100W x 900H
WNBV249	2400W x 900H






1200mm High - Wrapped

Code	Size (mm)
WNBV612	600W x 1200H
WNBV912	900W x 1200H
WNBV1212	1200W x 1200H
WNBV1512	1500W x 1200H
WNBV1812	1800W x 1200H
WNBV2112	2100W x 1200H
WNBV2412	2400W x 1200H
WNBV3012	3000W x 1200H
WNBV3612	3600W x 1200H

- \checkmark Noticeboards are made using Autex Vertiface decorative fabric
- √ Velcro Acceptable only (NOT pin-able)
- \checkmark Choose from 40 vibrant colours Colour Chart Page 86
- \vee Supplied with concealed fixing brackets for easy installation
- \checkmark Velcro Dots starter pack included
- √ Custom sizes available (\$POA)



LEAF INTERIORS LIBRARY CATALOGUE

100% Australian Owned Company

www.leafinteriors.com.au

info@leafinteriors.com.au

Ph: (07) 3801 3360

Vol. 5