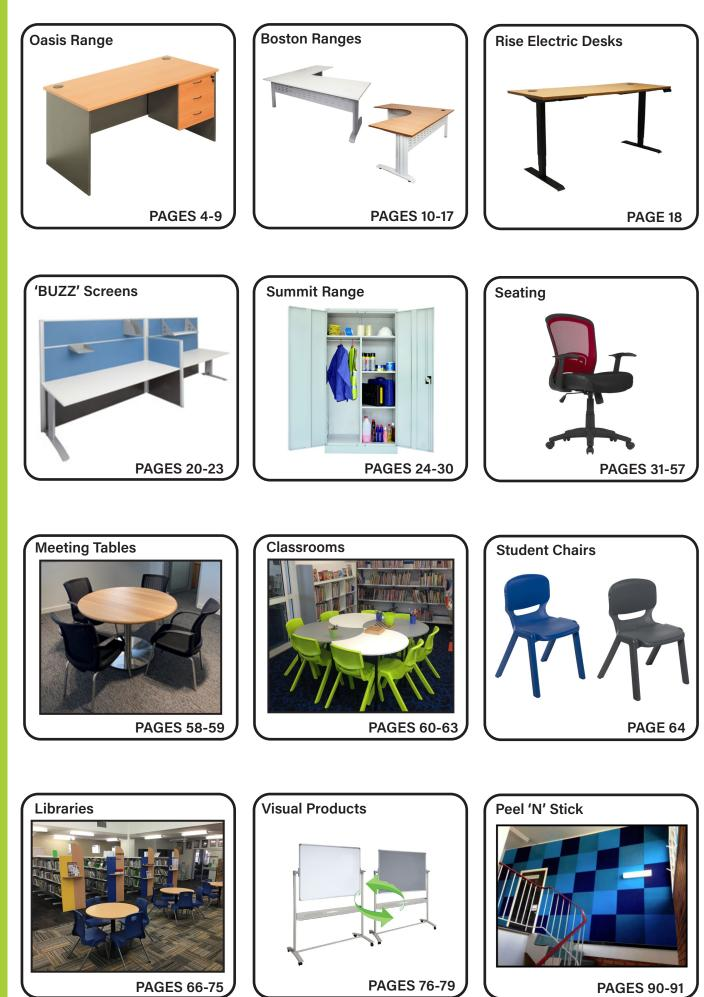
LEAF INTERIORS QUEENSLAND EDUCATIONAL FURNITURE CATALOGUE



QUICK REFERENCE



Quick Reference

CONTENTS PAGE

Oasis Furniture Range	4-9
Boston Beech Furniture Range	10-13
Boston White Furniture Range	14-17
Rise Electric & Manual Height Desks Reception Counters	18-19
'BUZZ' Screens	20-23
Summit Metal Range	24-30
Seating - Ergonomic Chairs, Meeting, Hospitality & Stools Soft Seating	31-57
Meeting & Boardroom Tables	58-59
Classroom Environments & Classroom Furniture	60-63
Ergos Student Chairs & Sassy Stools	64
Workable Storage Solutions	65
Library Environments	66-75
Visual Communication Products	76-79
XR Whiteboards & Term Planners	80-81
Height Adjustable Lectern/Desk & Room Dividers	82-83
XR Corkboard & XR Pinboards	84
Noticeboards - Velcro Acceptable Only	85
Fast Range & Standard Range Pinboards	86-89
Peel 'N' Stick - Acoustic Wall Tiles	90-91



Website: www.leafinteriors.com.au Email: info@leafinteriors.com.au Phone: (07) 3801 3360

OASIS WORKSTATIONS







90° Corner Workstations - Drawers Extra

1200 x 1200 x 600 Code: #06098

1200 x 1500 x 600 Code: #06099

1200 x 1800 x 600 Code: #06100

1200 x 2100 x 600 Code: #06101 1500 x 1500 x 600 Code: #06102

1500 x 1800 x 600 Code: #06103

1500 x 2100 x 600 Code: #06104

1800 x 1800 x 600 Code: #06105 1800 x 1800 x 750 Code: #06106

2100 x 1800 x 600 Code: #06107

2100 x 2100 x 600 Code: #06108

*Drawers Extra



Lockable Filing Cabinets

3 Filing Drawers 990 x 465 x 600 Code: #06110

4 Filing Drawers 1300 x 465 x 600 Code: #06111

Ganglocked



Lockable Mobile Drawer Units

4 Drawer Code: #06112 2 Drawer / 1 File Code: #06113 2 File Drawers Code: #06114 Ganglocked



Lockable Mobile Drawer Unit

2 Drawer / 1 File Ironstone Only Code: #06115 Ganglocked

OASIS HOT DESKS & DRAWERS



Hot Desks - Drawers Extra

1800 x 900 Code #06116 1800 x 750 Code #06117 1500 x 750 Code #06118 1200 x 600 Code #06119 900 x 600 Code #06120 *Drawers Extra



Hot Desk Returns - Drawers Extra

900 x 450 Code #06121 900 x 600 Code #06122 1200 x 600 Code #06123 *Drawers Extra



Desk Top Cowlings

1500 x 350 x 400 Code #06124 1800 x 350 x 400 Code #06125




Lockable Fixed Drawer Boxes

3 Drawers Code #06126 1 Drawer / 1 File Code #06127

3 Drawers (For Desk Returns) Code #06128



Colour Choices Classic Beech Ironstone Red Cherry

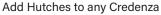


OASIS ACCESSORIES



Desk Top Hutches

1200 x 1070 x 315 Code #06129 1500 x 1070 x 315 Code #06130 1800 x 1070 x 315 Code #06131





Pigeon Hole Unit

1040 x 1040 x 380 20 Openings Code #06132 Extra Shelves Available Code #06132S



Colour Choices

Red Cherry

Ironstone

Ironstone

Lockable Credenzas

1200 x 730 x 450 Code #06134 1500 x 730 x 450 Code #06135 1800 x 730 x 450 Code #06136 Lockable



Lockable Cupboard

1800 x 900 x 450 With 4 Internal Shelves Code #06137 Extra Shelves Available Code #06137S



Lockable Wall Unit

1800 x 900 x 450 Code #06138 Extra Shelves Available Code #06138S

For larger sizes add hutch to credenza



Open Bookcases

900 x 900 x 315 Code #06139 1200 x 900 x 315 Code #06140 1800 x 900 x 315 Code #06141 Extra Shelves Available Code #06142S



1 Drawer Ironstone or White

No Lock Code #06143



Convert Desk and Return to a keyboard corner Code #06144

Corner Lozenge

Colour Choices

Classic Beech Ironstone Red Cherry Ironstone



OASIS TABLES



5 YEAR warranty

Ranger - Mobile Flip Top Tables

1500 x 750 Code #06145 1800 x 750 Code #06146 Classic Beech, Red Cherry, Folkstone Grey or White



Busy - Mobile Flip Top Tables

1500 x 750 Code #06147 1800 x 750 Code #06148 Classic Beech, Red Cherry, Folkstone Grey or White



Break-Out Folding Table

2400 x 1000 x 743 18mm Thick Top Code #06149 Black and Polished Aluminium Frame Woodgrain Wenge or White



Boardroom Table - Black Spider Frame

1800 x 900 Code #06150 2400 x 1200 Code #06151 3200 x 1200 - 2 Piece Top Code #06152

Classic Beech, Red Cherry or White



Meeting Table - 2400

2400 x 1200 Code #06153 Rectangular Shaped Top Classic Beech, Red Cherry or White

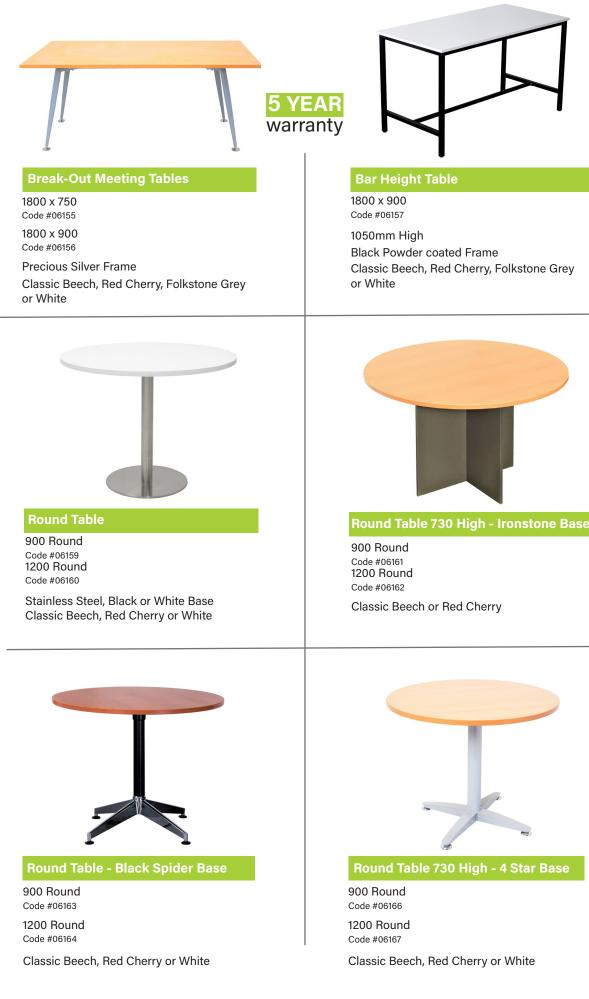


Boardroom Table - 3200

3200 x 1200 Code #06154 Rectangular Shaped 2 Piece Top Classic Beech, Red Cherry or White

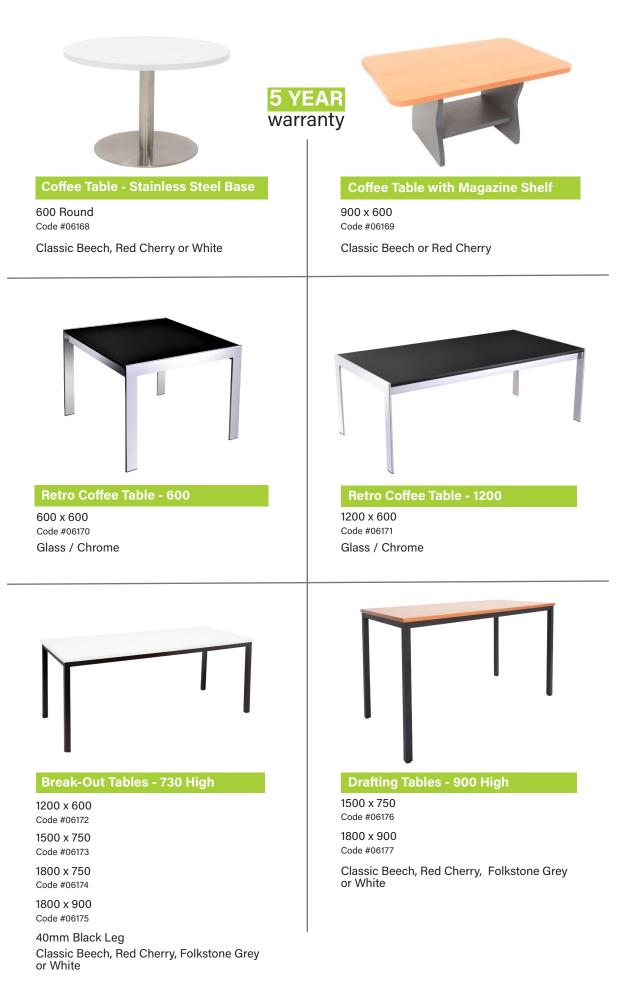
ALL PRICES EXCLUDE GST AND ARE SUBJECT TO CHANGE WITHOUT NOTICE • SOME ITEMS MAY REQUIRE ASSEMBLY EXPEDIA INSTALLATION SERVICE AVAILABLE • DELIVERY/FREIGHT APPLIES • PICK UP FROM WAREHOUSE - FREE

OASIS TABLES

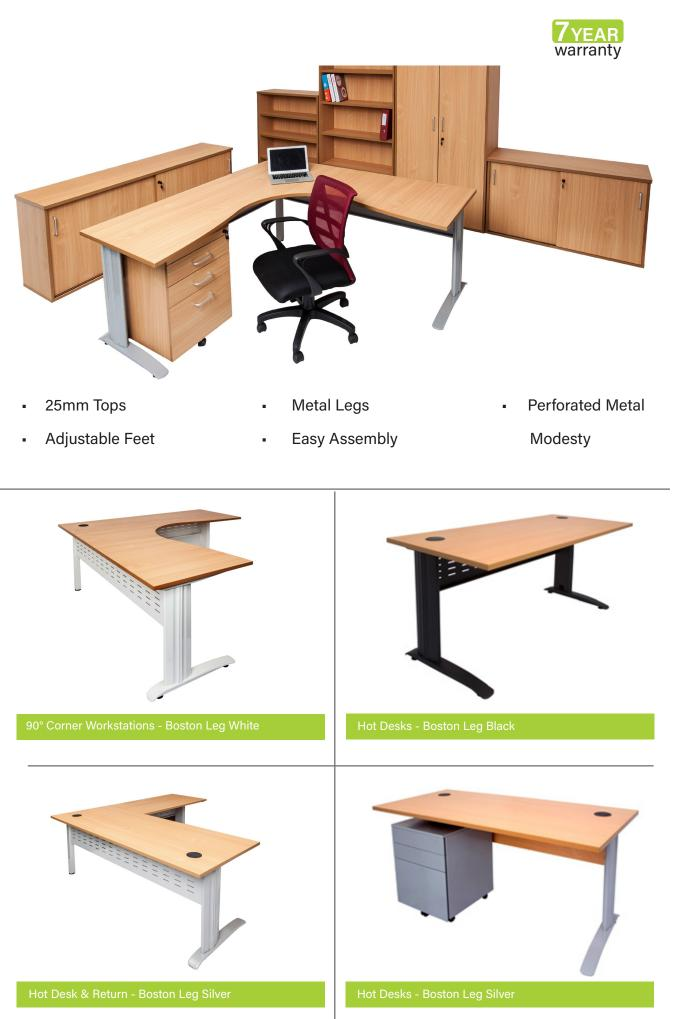


ALL PRICES EXCLUDE GST AND ARE SUBJECT TO CHANGE WITHOUT NOTICE · SOME ITEMS MAY REQUIRE ASSEMBLY EXPEDIA INSTALLATION SERVICE AVAILABLE · DELIVERY/FREIGHT APPLIES · PICK UP FROM WAREHOUSE – FREE

OASIS TABLES



BOSTON BEECH RANGE



ALL PRICES EXCLUDE GST AND ARE SUBJECT TO CHANGE WITHOUT NOTICE · SOME ITEMS MAY REQUIRE ASSEMBLY EXPEDIA INSTALLATION SERVICE AVAILABLE · DELIVERY/FREIGHT APPLIES · PICK UP FROM WAREHOUSE - FREE

BOSTON BEECH RANGE



Code #06233



	BOSTON LEG SILVER	BOSTON LEG WHITE	BOSTON LEG BLACK	T LEG SILVER
	90° CC	ORNER WORKSTATIO	DNS	
1800 x 1200 x 700 Code #06227	\$POA	\$POA	\$POA	\$POA
1500 x 1500 x 700 Code #06228	\$POA	\$POA	\$POA	\$POA
1800 x 1500 x 700 Code #06229	\$POA	\$POA	\$POA	\$POA
1800 x 1800 x 700 Code #06230	\$POA	\$POA	\$POA	\$POA
		HOT DESKS		
1200 x 700 Code #06231	\$POA	\$POA	\$POA	\$POA
1500 x 700 Code #06232	\$POA	\$POA	\$POA	\$POA
1800 x 700	\$POA	\$POA	\$POA	\$POA

		HOT DESK & RETURN		
1800 x 700/1100 x 600 Code #06234	\$POA	\$POA	\$POA	\$POA



BOSTON BEECH RANGE ACCESSORIES



Desk Top Hutches 1200W x 1070H x 315D Code: #06235 1800W x 1070H x 315D Code: #06236 Add Hutches onto tops of Credenzas



Lockable Cupboard

1800H x 900W x 450D 4 Internal Shelves Lockable Code: #06238 7 YEAR warranty



Lockable Mobile Drawer Unit

2 Drawers / 1 File Ganglocked Code: #06237



Lockable Credenzas

1200W x 730H x 450D Code: #06239 1800W x 730H x 450D Code: #06240

Lockable



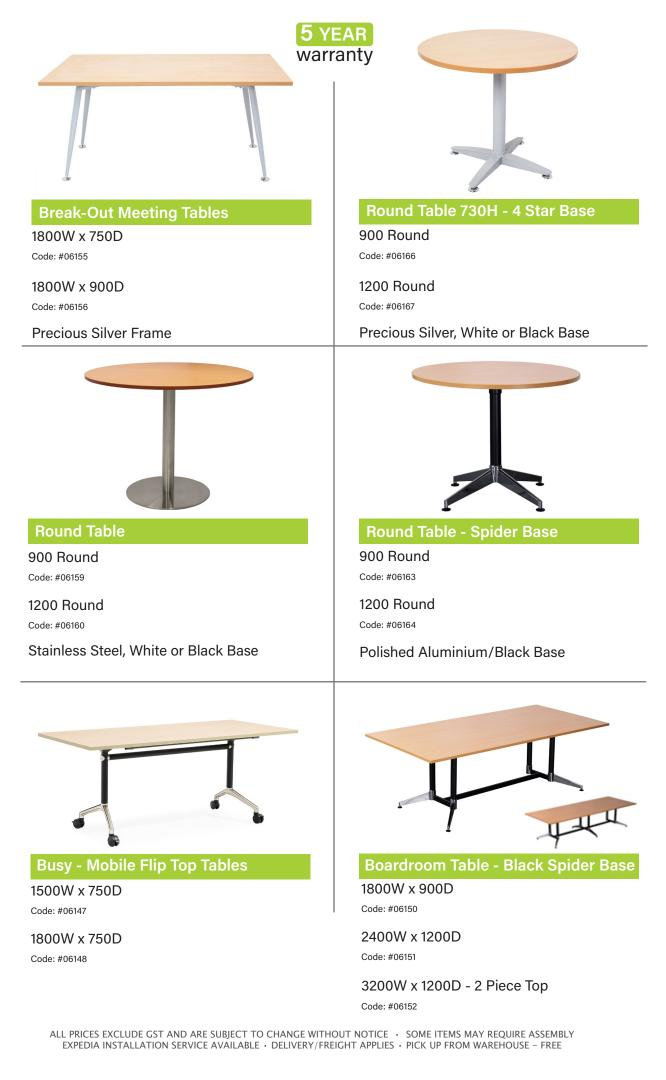
Open Bookcases

1200H x 900W x 315D


Code: #06241

1800H x 900W x 315D Code: #06242

BOSTON BEECH RANGE TABLES



BOSTON WHITE RANGE



ALL PRICES EXCLUDE GST AND ARE SUBJECT TO CHANGE WITHOUT NOTICE · SOME ITEMS MAY REQUIRE ASSEMBLY EXPEDIA INSTALLATION SERVICE AVAILABLE · DELIVERY/FREIGHT APPLIES · PICK UP FROM WAREHOUSE - FREE

BOSTON WHITE RANGE

7YEAR warranty	Ţ		L1	Ţ
	BOSTON LEG SILVER	BOSTON LEG WHITE	BOSTON LEG BLACK	T LEG SILVER
	90° C	CORNER WORKSTATIC	JNS	
1800 x 1200 x 700 Code #06227	\$POA	\$POA	\$POA	\$POA
1500 x 1500 x 700 Code #06228	\$POA	\$POA	\$POA	\$POA
1800 x 1500 x 700 Code #06229	\$POA	\$POA	\$POA	\$POA
1800 x 1800 x 700 Code #06230	\$POA	\$POA	\$POA	\$POA

		HOT DESKS		
1200 x 700 Code #06231	\$POA	\$POA	\$POA	\$POA
1500 x 700 Code #06232	\$POA	\$POA	\$POA	\$POA
1800 x 700 Code #06233	\$POA	\$POA	\$POA	\$POA

		HOT DESK & RETURN		
1800 x 700/1100 x 600 Code #06234	\$POA	\$POA	\$POA	\$POA



BOSTON WHITE RANGE ACCESSORIES



Desk Top Hutches

1200W x 1070H x 315D Code: #06235 1800W x 1070H x 315D Code: #06236 Add Hutches onto tops of Credenzas



Lockable Cupboard

1800H x 900W x 450D **4 Internal Shelves** Lockable Code: #06238





Lockable Mobile Drawer Unit

2 Drawers / 1 File Ganglocked Code: #06237



Lockable Credenzas 1200W x 730H x 450D Code: #06239

1800W x 730H x 450D Code: #06240

Lockable



Open Bookcases

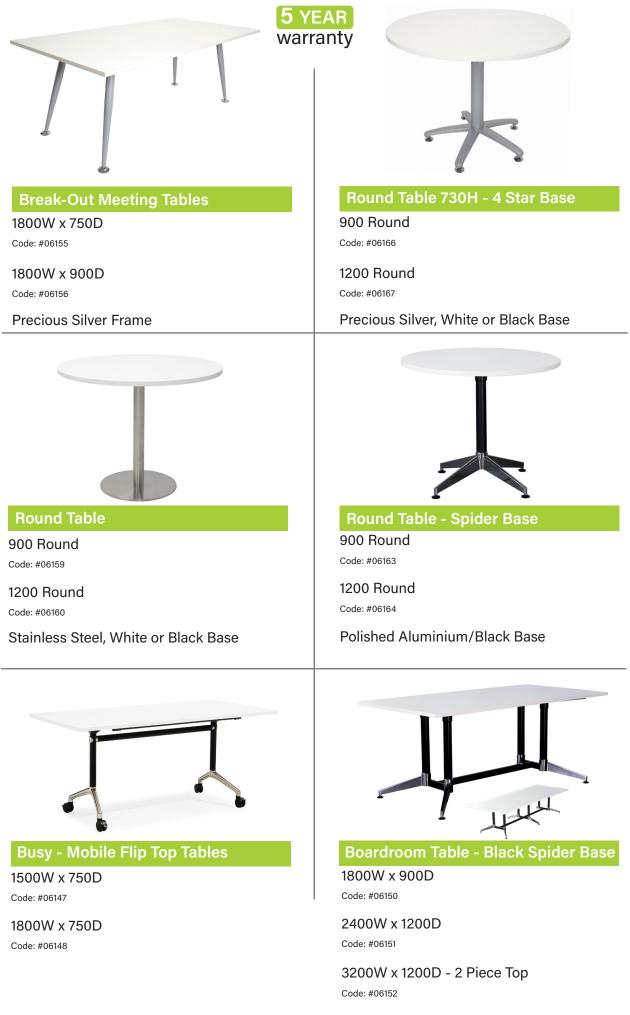
1200H x 900W x 315D

1800H x 900W x 315D Code: #06242

Code: #06241

ALL PRICES EXCLUDE GST AND ARE SUBJECT TO CHANGE WITHOUT NOTICE • SOME ITEMS MAY REQUIRE ASSEMBLY EXPEDIA INSTALLATION SERVICE AVAILABLE • DELIVERY/FREIGHT APPLIES • PICK UP FROM WAREHOUSE - FREE

BOSTON WHITE RANGE TABLES



ALL PRICES EXCLUDE GST AND ARE SUBJECT TO CHANGE WITHOUT NOTICE • SOME ITEMS MAY REQUIRE ASSEMBLY EXPEDIA INSTALLATION SERVICE AVAILABLE • DELIVERY/FREIGHT APPLIES • PICK UP FROM WAREHOUSE – FREE

RISE ELECTRIC HEIGHT & MANUAL DESKS

Hot Desk

- Desk Height 620-1250mm
- Easy height adjustment with up and down buttons for control
- Memory controller included as standard, saves 3 heights
- Controller displays height in MM
- Max speed 38mm per second
- 3 Stage legs with dual motors
- Built in anti-collision mechanism
- Weight Capacity 125kg



Frame Choices
White
Black

With Cable Entry Holes:

1200W x 700D Code: #06442

1500W x 700D Code: #06443

1800W x 700D Code: #06444

With Scalloped Edge:

1200W x 750D Code: #06445

1500W x 750D Code: #06446

1800W x 750D Code: #06447



Top Choices





Manual Height Hot Desks

- Desk Height 715-1015 mm
- Maximum Load 100kg
- Fold away handle when not in use
- Easy and smooth to operate height adjustment
- White Powdercoated Frame

1200W x 700D Code: #06448

1500W x 700D Code: #06449 1800W x 700D Code: #06450







White



RECEPTION COUNTERS



Reception Counters


ALL PRICES EXCLUDE GST AND ARE SUBJECT TO CHANGE WITHOUT NOTICE · SOME ITEMS MAY REQUIRE ASSEMBLY EXPEDIA INSTALLATION SERVICE AVAILABLE · DELIVERY/FREIGHT APPLIES · PICK UP FROM WAREHOUSE - FREE

'BUZZ' SCREEN ENVIRONMENTS



- 'BUZZ' Slimline Screen System
- Blue or Grey Fabric
- 1250mm or 1650mm High
- Easy to Assemble
- Pinnable Screen

Colour Choices



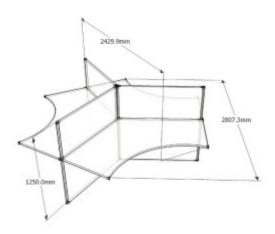
'BUZZ' 2 or 4 Person Workstation



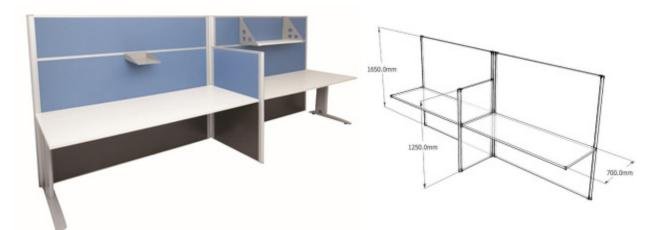


'BUZZ' 3 Person Workstation 120°





'BUZZ' 2 Person Workstation



ALL PRICES EXCLUDE GST AND ARE SUBJECT TO CHANGE WITHOUT NOTICE · SOME ITEMS MAY REQUIRE ASSEMBLY EXPEDIA INSTALLATION SERVICE AVAILABLE · DELIVERY/FREIGHT APPLIES · PICK UP FROM WAREHOUSE - FREE

'BUZZ' SCREEN ENVIRONMENTS

Choose from Beech or White with Matching Storage Mix 1250mm and 1650mm High 'BUZZ' Screens










Black, White or Silver Boston Legs Full Range of Clip On 'BUZZ' Accessories

ALL PRICES EXCLUDE GST AND ARE SUBJECT TO CHANGE WITHOUT NOTICE · SOME ITEMS MAY REQUIRE ASSEMBLY EXPEDIA INSTALLATION SERVICE AVAILABLE · DELIVERY/FREIGHT APPLIES · PICK UP FROM WAREHOUSE - FREE

'BUZZ' SCREEN SYSTEMS

Colour Choices









Joining Pole	
1250mm - 90° Code: #06263	4 Way
1250mm - 120° Code: #06264	3 Way
1650mm - 90° ^{Code: #06265}	4 Way
1650mm - 120° Code: #06266	3 Way

<mark>1250 High</mark> 1250 H x 750 W


Code: #06268 1250 H x 1200 W Code: #06268 1250 H x 1500 W Code: #06269 1250 H x 1800 W Code: #06270



1650 High

1650 H x 750 W Code: #06271 1650 H x 1200 W Code: #06272 1650 H x 1500 W Code: #06273 1650 H x 1800 W Code: #06274

Top Sizes - White or Classic Beech



ALL PRICES EXCLUDE GST AND ARE SUBJECT TO CHANGE WITHOUT NOTICE · SOME ITEMS MAY REQUIRE ASSEMBLY EXPEDIA INSTALLATION SERVICE AVAILABLE · DELIVERY/FREIGHT APPLIES · PICK UP FROM WAREHOUSE - FREE

'BUZZ' SCREEN ACCESSORIES





4 Space Document Divider Code #06275




A4 Document Tray Code #06276



File Holder Code #06277



Double Pen Holder Code #06278



Triple Pen Holder Code #06279



Wall Starter Code #06280



Free Standing Feet (Including 4 Castors) Code #06281



900 W Hanging Shelf Code #06282



Single Tier & Dual Tier Under Desk Cable Baskets Code #06283



Above-desk Power



Power Pole



Boardroom Table Powder Box Flush Sitting - Lid Closes

ALL PRICES EXCLUDE GST AND ARE SUBJECT TO CHANGE WITHOUT NOTICE · SOME ITEMS MAY REQUIRE ASSEMBLY EXPEDIA INSTALLATION SERVICE AVAILABLE · DELIVERY/FREIGHT APPLIES · PICK UP FROM WAREHOUSE – FREE

SUMMIT FILING CABINETS & CUPBOARDS

Summit Heavy Du 'Anti-Tilt Mechanism'	ity		olour Choices
AFRDI		10 YEAR warranty	aphite Ripple ck
Image: constrained of the second of the se	Image: Constraint of the second sec	Wh International	
Summit Cupboard	ds -		olour Choices ver Grey aphite Ripple nite
Summit Cupboard	ds	10 YEAR warranty	ver Grey aphite Ripple
	~	10 years warranty	ver Grey aphite Ripple iite booard DD

ALL PRICES EXCLUDE GST AND ARE SUBJECT TO CHANGE WITHOUT NOTICE · SOME ITEMS MAY REQUIRE ASSEMBLY EXPEDIA INSTALLATION SERVICE AVAILABLE · DELIVERY/FREIGHT APPLIES · PICK UP FROM WAREHOUSE – FREE

SUMMIT MOBILE DRAWERS & CADDIES

10 YEAR warranty		
0		
 Metal Mobile Pedestal 610H x 460W x 472D Fifth Wheel for Stability Code: #06290 	 2 Pencil Drawers and 1 File Drawer Ball Bearing Runners Flush Drawer Precious Silver, White, Graphite Ripple or Black 	er Fronts
	*Seat Cushion (Optional Extra)	O YEAR varranty
Left Hand	Right Hand	
Mobile Caddies	(Optional Extra - Seat Cu	ushion)
 1050W x 460D x 570H Fully Lockable White or Black Code: #06291 	 Tambour Door LHS or RHS Seat Cushion Available (Optional Extra) Tambour Door Section with Centre Shelf Flush Draw Ideal for Ho or as a Des 	t Desks
	10 years warranty	Oyear varranty
2-Tone Slimline Mobile D	rawer Unit Slimline Mobile Drawer Units	
2-Tone Slimline Mobile D 580H x 300W x 535D Combine White and Black Powdercoated Finish Code: #06292	rawer Unit Slimline Mobile Drawer Units 610H x 300W x 472D Ideal for smaller Workstations for extra leg ro White or Black Code: #06293	om

SUMMIT LOCKERS



1 Door Locker

1830H x 305W x 455D Code: #06294 1830H x 380W x 455D Code: #06295

- Vented Doors for Ventilation
- 305W in Silver and White
- 380W in Silver Only



2 Door Locker


.

1830H x 305W x 455D ^{Code: #06297} 1830H x 380W x 455D ^{Code: #06298}

- Vented Doors for Ventilation
- 305W in Silver and White
- 380W in Silver Only



Colour Choices





30° Sloping Tops for 305 Wide Lockers



Available with Shelf and Coat Rail







4 Door Locker

1830H x 305W x 455D Code: #06299

1830H x 380W x 455D Code: #06300

- Vented Doors for Ventilation
- 305W in Silver and White
- 380W in Silver Only

2 Door Split Locker

1830H x 380W x 455D Code: #06301

- Allows 2 Hanging Spaces
- Vented Doors for Ventilation
- Available in Silver Only



SUMMIT LOCKERS & WARDROBE



*Image shows 2 Units (800 Wide each) Side by Side

Office Locker

1375H x 800W x 486D Code: #06477

Colour Choice





- Space Efficient Storage System for Offices
- 6 Lockable Individual
 Compartments per Unit
- Removable Shelf per Locker
- Mail Slot on Each Door
- Name Holder Fitted to Each Door
- 4 Easy Adjustable Leveling Feet
- Unit Finished in Powdercoat





Lockable Wardrobe

1830H x 910W x 450D Code: #06302

Colour Choice

Silver Grey



- Lockable Swing Door Wardrobe
- Hanging Rail and 3 Shelves
- 4 Separate Storage Compartments
- Fully Lockable
- Supplied with 2 Keys



SUMMIT TAMBOUR CUPBOARDS

Easy Glide Track .

.

- Adjustable Feet for Leveling .
- Lockable 2 Keys (Master Series)
- Fully Riveted for Additional Strength
- Magnetic Anti Slam Rail Keeps Doors Closed .
- 40KG Weight Rating per Shelf



Colour Choices

White		
Black		



Tambour Door Cupboard

1980H x 900W x 473D Code: #06306 1980H x 1200W x 473D Code: #06307

5 Shelves Included

Tambour Door Cupboard

1200H x 900W x 473D Code: #06308 1200H x 1200W x 473D Code: #06309

2 Shelves Included





Tambour Door Cupboard

1015H x 900W x 473D Code: #06310 1015H x 1200W x 473D Code: #06311

2 Shelves Included

SUMMIT ADDITIONAL FEATURES



Planter Box

- Use on top of Tambour Door Units or Lateral Filing Cabinets
- 900W x 473D x 230H
 Code: #06466
- 1200W x 473D x 230H
 Code: #06467
- Space for 3 x 200mm Plant Pots (Plants and Pots not Included)
- Drip Tray Incorporated



Plain Shelf

- For use in Tambour Door Units only
- Shelf to Suit 900 Wide Unit Code: #06468
- Shelf to Suit 1200 Wide Unit Code: #06469
- Easy to Install Clips Supplied
- Easy to Adjust to Different Heights




Roll Out Filing Frame

- For use in Tambour Door Units only
- Suits 900 Wide Unit (1 Row of Foolscap Files)
 Code: #06470
- Suits 1200 Wide Unit (2 Rows of Foolscap Files) Code: #06471
- Store Foolscap Files and Roll Out for Easy Access
- Anti Tilt Device When Using Multiple
 Frames



Colour Choices





Pull Out Shelf

- For use in Tambour Door Units only
- Shelf to Suit 900 Wide Unit Code: #06472
- Shelf to Suit 1200 Wide Unit Code: #06473
- Shelf Slides Out for Easy Operation to Find or Work on Files
- Available in White Only



Slotted Shelf with Dividers

- For use in Tambour Door Units only
- Shelf to Suit 900 Wide Unit Code: #06474
- Shelf to Suit 1200 Wide Unit Code: #06475
- Accepts Separate Slotted Shelf Dividers
- Shelf Dividers (Pack of 5) Code: #06476
- Rear Support for Dividers
- Reinforced Shelf for Additional Strength and Stability
- Great for Dividing Documents/Folders
- Holds Folders Vertically

SUMMIT LATERAL FILING CABINETS







Colour Choices

Riveted Co	nstruction
------------	------------

Anti-Tilt Locking

.

- Ball Bearing Runners
- 2 Rows of Foolscap Files



4 Drawers

1321H x 900W x 473D Code: #06304





1016H x 900W x 473D Code: #06303



2 Drawers

705H x 900W x 473D

Code: #06305

o Files ^{Black}

SEATING CONTENTS PAGE

Ergonomic Chairs	32-36
Large Ergonomic Chairs	37
Ergonomic Mesh Back Chairs	38-39
Executive Chairs	40-41
Meeting Chairs	42-43
Sled Base Chairs	44-45
Hospitality Chairs & Stools	46-47
Ottomans & Tub Chair	48
Playful Range	49
Soft Seating	50-51
Lounges & Soft Seating	52-55
Evolve Lounges	56-57













ALL PRICES EXCLUDE GST AND ARE SUBJECT TO CHANGE WITHOUT NOTICE · SOME ITEMS MAY REQUIRE ASSEMBLY EXPEDIA INSTALLATION SERVICE AVAILABLE · DELIVERY/FREIGHT APPLIES · PICK UP FROM WAREHOUSE – FREE

GAS LIFT CHAIRS & STOOLS



lcon

- Black, Silver, Lime, Blue and Red
- Single Point Lock
- Home Office or Light Commercial
 Code #06068





Titan

- Adjustable Seat Height
- Adjustable Back Height
- Fixed Arms
- Black Only
- Weight Limit is 120kg Code #01005



Rocket

.

- Gas Lift
- 400mm Round Seat
- Black PU Easy to Clean Code #06070

Rocket Drafting

Gas Lift

.

- 400mm Round Seat
- Drafting Kit
- Black PU Easy to Clean
 Code #06071

GAS LIFT CHAIRS



Galaxy - Black

- Adjustable Seat Height
- Fixed Arms
- Butterfly Mechanism
- Weight Limit is 120kg
 Code #01001-BLACK



Galaxy - Blue

4 YEAR warranty

- Adjustable Seat Height
- Fixed Arms
- Butterfly Mechanism
- Weight Limit is 120kg
 Code #01001-BLUE



Galaxy - Green

- Adjustable Seat Height
- Fixed Arms
- Butterfly Mechanism
- Weight Limit is 120kg
 Code #01001-GREEN



Galaxy - Red

- Adjustable Seat Height
- Fixed Arms
- Butterfly Mechanism
- Weight Limit is 120kg
 Code #01001-RED

ALL PRICES EXCLUDE GST AND ARE SUBJECT TO CHANGE WITHOUT NOTICE · SOME ITEMS MAY REQUIRE ASSEMBLY EXPEDIA INSTALLATION SERVICE AVAILABLE · DELIVERY/FREIGHT APPLIES · PICK UP FROM WAREHOUSE – FREE

ERGONOMIC CHAIRS



3YEAR

warranty

Available

Adjustable Arm Black Code #06011



Drafting Kit Code #06012



Chrome Base Code #06013

Fabric Range





Meila Lux - Black Only

- Commercial Quality
- Medium Back
- Gas Lift
- Back Tilt
- Seat Tilt
- Code #06007



Commercial Chair Mats

Small, dimpled 915 W x 1200 D Code: #06197

Large, dimpled 1150 W x 1350 D Code: #06198

Small, smooth 915 W x 1200 D Code: #06199

Large, smooth 1150 W x 1350 D Code: #06200

Tested for fire retardancy



ALL PRICES EXCLUDE GST AND ARE SUBJECT TO CHANGE WITHOUT NOTICE · SOME ITEMS MAY REQUIRE ASSEMBLY EXPEDIA INSTALLATION SERVICE AVAILABLE · DELIVERY/FREIGHT APPLIES · PICK UP FROM WAREHOUSE - FREE

ERGONOMIC CHAIRS



Ergonomic Chairs

Code #06015

ALL PRICES EXCLUDE GST AND ARE SUBJECT TO CHANGE WITHOUT NOTICE · SOME ITEMS MAY REQUIRE ASSEMBLY EXPEDIA INSTALLATION SERVICE AVAILABLE · DELIVERY/FREIGHT APPLIES · PICK UP FROM WAREHOUSE – FREE

ERGONOMIC CHAIRS



Isaiah Mesh Back

Plastic Perforated Back

Weight Limit is 140kg

Code #01030

- Arms
- Single Point Tilt Lock
- Black Only Code #06030

Aire

- - -
- Fully Ergonomic
- Curved Mesh Back
- Adjustable Arms Included

5 YEAR

warranty

Black
 Code #06017



- Ratchet Back
 - Adjustable Arms Included
 Code #06019

ALL PRICES EXCLUDE GST AND ARE SUBJECT TO CHANGE WITHOUT NOTICE · SOME ITEMS MAY REQUIRE ASSEMBLY EXPEDIA INSTALLATION SERVICE AVAILABLE · DELIVERY/FREIGHT APPLIES · PICK UP FROM WAREHOUSE - FREE

LARGE ERGONOMIC CHAIRS



Now tested to



Level 6 "Severe Commercial"



Square Back .

- Suitable for up to 130kg Code #06020
- High Back .
- Suitable for up to 130kg Code #06021



Code #06023

ERGONOMIC MESH BACK CHAIRS



Aspire

- High Back Mesh Chair
- Lumbar Support
- Synchro Mechanism
- Adjustable Arms Included
 Code #06024

Blush

Mesh Black Chair with Grey Seat

10YEAR

warranty

- Synchro-Dynamic Mechanism
 - Seat Slide
- Synchronised Back Rest and Seat Pan Tilt Code #06025



Laara Mesh

- Heavy Duty Mesh Operator Chair
- Fully Ergonomic with Tension Control
- Seat Slide Ratchet Back Spider Base
- Adjustable Arms
- Black Only
 Code #01044

Rave

- Fully Ergonomic
- Black Mesh Chair
- Seat Slide
- Ratchet Back
- Weight rating of 165kgs
 - Black Only Code #06027

ERGONOMIC MESH BACK CHAIRS



Cobra

- Medium Back
- Infinite Lock Tilt
- Polished Aluminium Base
- Adjustable Arms Included
- Black Only Code #06028



Sleek

- Mesh Seat and Back
- Black Only
- Chrome Base and Arm
- Ideal Meeting Chair
 Code #06029



Jazz

- Fully Ergonomic
- Ratchet Back
- Optional Adjustable Arms
- AFRDI Level 6 'Severe Commercial'
- Black
 - Code #06016



Sprint

- Fully Ergonomic
- Adjustable Arms Extra
- Black Fabric
 Code #06032
- Now Available in Soft PU \$175
 Code #06032PU

EXECUTIVE CHAIRS



Maxwell Seating Range

- Black PU Leather .
- Seat and Back Tilt with Multi-Lock
- Polished Aluminium Spider Base

High Back Medium Back Cantilever Visitor Code #06431 Code #06432 Code #06433



- With Arms and Chrome Base Synchron Mechanism with 3 Locking Positions
 - Black PU
 - Weight Limit is 120kg Code #01073

- Adjustable Arms
- 4 Lever Ergonomic Mechanism
- Up to 140kg Code #06036

ALL PRICES EXCLUDE GST AND ARE SUBJECT TO CHANGE WITHOUT NOTICE • SOME ITEMS MAY REQUIRE ASSEMBLY EXPEDIA INSTALLATION SERVICE AVAILABLE • DELIVERY/FREIGHT APPLIES • PICK UP FROM WAREHOUSE - FREE

Infinite Tilt Lock

Code #06037

130KG Load Rating

.

.

.

EXECUTIVE CHAIRS



Bondi Black Low Back

- Adjustable Seat Height
- Adjustable Seat and Back Angle
- Knee Tilt Mechanism with 3 Locking Positions
 - Code #01060



Bondi Black High Back

- Adjustable Seat Height
 - Adjustable Seat and Back Angle
- Knee Tilt Mechanism with 3 Locking Positions

Code #01061



warranty

- Adjustable Seat and Back Angle
- Knee Tilt Mechanism with 3 Locking Positions
 - Code #01062

- Adjustable Seat and Back Angle
- Knee Tilt Mechanism with 3 Locking Positions

Code #01063



Bondi White Low Back

- Adjustable Seat Height
- Adjustable Seat and Back Angle
- Knee Tilt Mechanism with 3 Locking Positions
 - Code #01064



Bondi White High Back

- Adjustable Seat Height
- Adjustable Seat and Back Angle
- Knee Tilt Mechanism with 3 Locking Positions

Code #01065

ALL PRICES EXCLUDE GST AND ARE SUBJECT TO CHANGE WITHOUT NOTICE • SOME ITEMS MAY REQUIRE ASSEMBLY EXPEDIA INSTALLATION SERVICE AVAILABLE • DELIVERY/FREIGHT APPLIES • PICK UP FROM WAREHOUSE - FREE

41

MEETING CHAIRS



42

MEETING CHAIRS



Black Only . Code #06051

- Fabric Black Frame Stackable
 - Linking
 - Code #06052



Focus

- Black
- Chrome Frame
- **Cantilever Base** Code #06053



Meeting Chairs

Mesh Back . **Black Fabric Seat** . Chrome Legs . **Black Arms** . Code #06054

SLED BASE CHAIRS





Also available with your choice of upholstery (lead time applies)



Seat Pad

.

Vegas Chairs

Stackable

- Arms or No Arms
- Linking
 - Seat & Back Cushion Option
- Tablet Arm Option



No Arms

Code #06055



Seat & Back Pad

Seat Code #06056 Back Code #06057



Tablet Arm



With Arms Code #06059



SLED BASE CHAIRS



ALL PRICES EXCLUDE GST AND ARE SUBJECT TO CHANGE WITHOUT NOTICE · SOME ITEMS MAY REQUIRE ASSEMBLY EXPEDIA INSTALLATION SERVICE AVAILABLE · DELIVERY/FREIGHT APPLIES · PICK UP FROM WAREHOUSE - FREE

45

HOSPITALITY CHAIRS & STOOLS



HOSPITALITY CHAIRS & STOOLS



OTTOMANS & TUB CHAIR







Shaker Ottoman

320mm Round x 420 H Black Fabric Seat White Powdercoated Steel Base Code #06002



Venetian Ottoman

1030 W x 540 D x 410 H

Stainless Steel Frame

Black PU Finish

Code #06079

Poppie Square 550 W x 550 D x 450 H

Charcoal Fabric Code #06003



Poppie Round 550mm Round x 450 H Charcoal Fabric ^{Code #06004}



Poppie Triangle 550 W x 550 D x 450 H Charcoal Fabric ^{Code #06005}

Petal

Full Fabric Tub Chair Stylish Tapered Back Rest Angled Cut Arm Rests Code #06413





SOFT SEATING

warranty

PLAYFUL RANGE







Playful Curve

- High Density Foam
- Linkable
- Chrome Metal Feet
- Available in Black PU only
- Optional Back Code #01178



Playful Straight

- High Density Foam
- Linkable
- Chrome Metal Feet
- Available in Black PU only
- Optional Back

Code #01179



Cinder

- High Density Foam
- Plywood Frame
- Chrome Feet
- Weight Limit is 120kg Code #01194





Jamie Tuł

- High Density Foam
- Steel Frame
- Plastic Feet
- Weight Limit is 120kg
 - Code #01181

SOFT SEATING





Olah Scoop Red

- Sled Base Chrome Frame
- Weight Limit is 130kg Code #01168

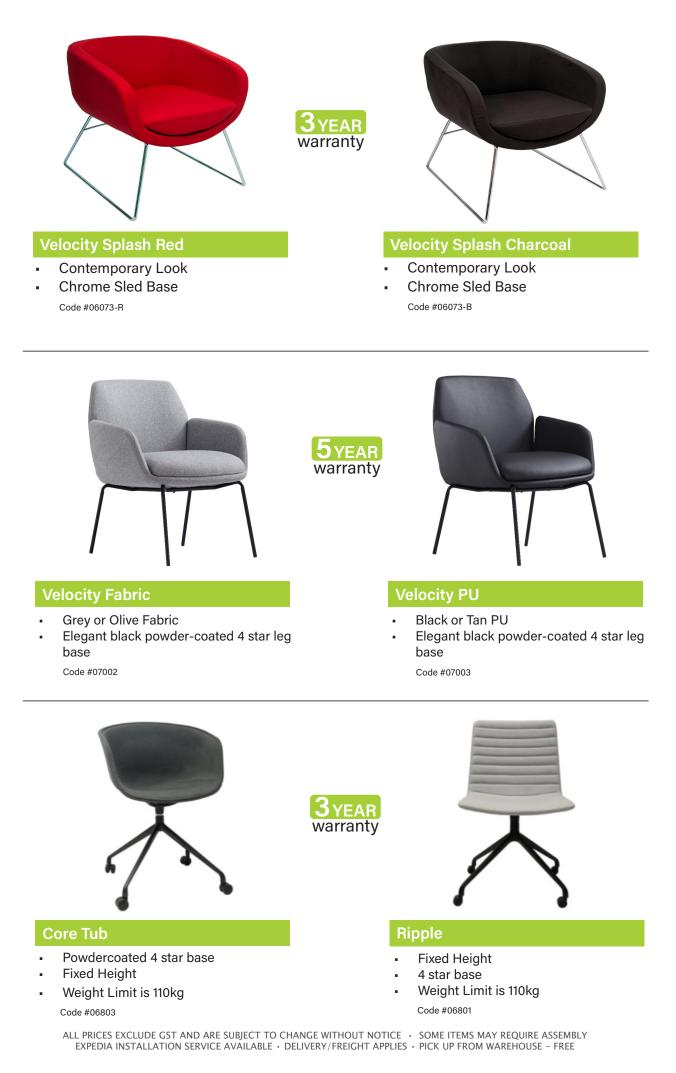


Olah Scoop Charcoal

- Sled Base Chrome Frame
- Weight Limit is 130kg
 Code #01167



SOFT SEATING









Relax 1 Seater

- Black Only
- Stainless Steel Frame
- Weight Limit is 130kg
- Code #01185



5 YEAR warranty

Relax 2 Seater

- Black Only
- Stainless Steel Frame
- Weight Limit is 260kg
- Code #01186





Charisma 1 Seater

- Black Only
- Stainless Steel Frame
- Weight Limit is 130kg
 - Code #01187



Charisma 2 Seater

- Black Only
- Stainless Steel Frame
- Weight Limit is 130kg

Code #01188





Verona 1 Seater

- 800L x 780D x 720H
- Removable Back Cushion
- Adjustable Tubular Feet
 Easy to Keep Clean
- Code: #06463



Verona 2 Seater

- 1200L x 780D x 720H
- Removable Back Cushion
- Adjustable Tubular Feet
- Easy to Keep Clean
 Code: #06464





Noosa 1 Seater

- 950L x 750D x 740H
- 30mm Elegant Tube Chrome Frame
- Other Colours Available

Code: #06451



Noosa 2 Seater

- 1400L x 750D x 740H
- 30mm Elegant Tube Chrome Frame
 Other Calcurate Available
 - Other Colours Available Code: #06452

EVOLVE LOUNGES



1830 W x 940 D x 710 H Code #06401

.

 1830 W x 1880 D x 710 H Code #06403

EVOLVE LOUNGES




Soft Seating

MEETING TABLES














BOARDROOM TABLES





CLASSROOM ENVIRONMENTS





CLASSROOM FACELIFT



<u>A face lift within an hour!!</u>

If your frames are still ok just replace the tops - **ANY** Shape





Starting from..... Please Enquire *E0 Environmentally Friendly Board'* (600mm W x 450mm D) Ironstone Top - \$POA \$POA for all other tops and colours



Ironstone - \$POA



Mandarin - \$POA



Juicy - \$POA


Above are just some of the Laminex Colour Samples....

There are multiple colours to choose from!


CLASSROOM TABLES














CLASSROOM TABLES













ERGOS CHAIRS & SASSY STOOLS

ERGOS Student Chairs

360mm H Code: #04003

400mm H Code: #04004

430mm H Code: #04005

460mm H Code: #04006

Features:

- Anti Rock Design
- Strong One Piece Polypropylene Shell
- Superior Lumbar Support Reduces student fatigue
- Cutout Back Allows lower back breathing
- Lightweight Easy to carry
- Stackable For easy storage
- UV Protection
- 100% Recyclable
- Anti Bacterial Reduces bacterial by up to 99.99%
- European Design & Construction
- 360mm H Weight Limit is 100kg
- 400mm H Weight Limit is 120kg
- 430mm H Weight Limit is 160kg
- 460mm H Weight Limit is 170kg

Sassy Stool

Features:

- Flexible classroom seating
- Suitable for any age
- Active sitting, flexible and free sitting experience
- Four exciting colours to choose -Red, Yellow, Green and Blue



330mm High Code #04017 300mm Dia. Seat



380mm High Code #04018 300mm Dia. Seat



Slate

15 YEAR

warranty

Primary Blue

430mm High Code #04019 300mm Dia. Seat



Ergos Chairs & Sassy Stools



WORKABLE STORAGE SOLUTIONS















LIBRARY ENVIRONMENTS





LIBRARY ENVIRONMENTS





CIRCULATION COUNTERS





CIRCULATION COUNTERS






SHELVING





SHELVING





-18








COMPUTER BENCHES






BREAKOUT AREAS













ALL PRICES EXCLUDE GST AND ARE SUBJECT TO CHANGE WITHOUT NOTICE · SOME ITEMS MAY REQUIRE ASSEMBLY EXPEDIA INSTALLATION SERVICE AVAILABLE · DELIVERY/FREIGHT APPLIES · PICK UP FROM WAREHOUSE - FREE

GALLERY













GALLERY













ALL PRICES EXCLUDE GST AND ARE SUBJECT TO CHANGE WITHOUT NOTICE · SOME ITEMS MAY REQUIRE ASSEMBLY EXPEDIA INSTALLATION SERVICE AVAILABLE · DELIVERY/FREIGHT APPLIES · PICK UP FROM WAREHOUSE – FREE

MOBILE HUDDLE DOUBLE WHITEBOARD

Multi functional Mobile Whiteboard Wall - Perfect for Future Focused Learning Environments

Easily movable double sided magnetic whiteboard with storage that is split into two, making it perfect for shared and adaptable learning environments. Each end has two adjustable shelves giving 8 compartments in total for storage.

- Easy pull handle on either end and four large easy glide castors with 2 lockable
- Two adjustable shelves each end with one fixed
- Dimensions: 840 D x 374 W x 1800 H

Code	Description	Size (mm)
HUD180	Mobile Huddle Double Whiteboard	840D x 374W x 1800H



FLIPCHARTS





Magnetic Glass Flipchart

- 1000 x 700 (Glass Size)
- Height Adjustable from 1550 to 1920
- Magnetic glassboard surface
- Adjustable flipchart pad hooks
- Dry wipe surface
- 25 Surface Warranty Code: VGF800



Flipchart Universal

- 862 x 660 (Board Size)
- For presentations on the go
- Portable flipchart & whiteboard stand
- Adjust height to stand on floor or desktop
- Folds down into compact size
- Optional carry bag available
 Code: VFC003

ALL PRICES EXCLUDE GST AND ARE SUBJECT TO CHANGE WITHOUT NOTICE · SOME ITEMS MAY REQUIRE ASSEMBLY EXPEDIA INSTALLATION SERVICE AVAILABLE · DELIVERY/FREIGHT APPLIES · PICK UP FROM WAREHOUSE – FREE

MOBILE TABLET WHITEBOARD

- Holds 12 individual double sided 300 x 450mm whiteboard tablets
- Ideal for STEM education, collaboration and brainstorming
- Whiteboard mobile: 1000 x 1000mm, hold 6 tablets per side
- Tablets feature rounded grey moulded plastic edges with carry handle and a light permanent grid on one side
- Mobile whiteboard features a built-in pen tray and locking castors

Code	Description
VM1010-T	Mobile tablet whiteboard with 12 tablets
WT4530	Individual 300 x 450mm whiteboard tablet

*Requires Assembly





8 YEAR warranty

1200mm

COMBI WHITEBOARD & FELTBOARD

- UNIQUE Whiteboard one side, Grey felt pin-able board the other
- **PRACTICAL & VERSATILE -**Ideal solution for Primary Schools, Early education, Anywhere you need to hang posters and use a whiteboard, Saves wall space

Code	Description
VM1290C	1200 x 900
VM1512C	1500 x 1200

- Tubular steel construction in Pearl Silver Powder Coated Finish
- Pivots 360 with a Unique Locking Mechanism
- Full Length Pen Tray
- Strong Lockable Castors
- Grey felt pin-able board





ASPIRE VERTICAL SLIDING WHITEBOARD

- 2 double sided 1200 x 900mm whiteboards, a total of four writing surfaces
- 2 surfaces are porcelain and 2 surfaces are commercial magnetic
- So easy to use...Boards glide up and down with a safety system that prevents any unexpected sliding - never 'falls down'
- Strong steel stand, epoxy coated black
- Tested 10,000 times

Code	Description	Size (mm)
SMV1290	Vertical Sliding Mobile	1200H x 900W

*Requires Assembly



more writing less space

LUMIÉRE MAGNETIC GLASSBOARDS

- Designed to blend seamlessly with any décor, the eco friendly brilliant white and ultra clear glass boards simply communicate, naturally.
- CONTEMPORARY alternative to traditional whiteboards highlighted by the translucency and elegance of premium glass
- **QUALITY** toughened safety glass, non-porous surface will not ghost or stain and works with standard dry-erase markers
- **FRAMELESS** tempered glass is borderless to create clean lines, uncluttered and ultra modern appearance
- **FIXTURES** white fixtures compliment the white glassboard, silver highlight the black glassboard floating the board 20mm off the wall
- STARPHIRE GLASS is completely clear as most of the iron oxides have been removed helps eliminate colour distortion

Code	Size (mm)
VGB9060	900W x 600H
VGB1260	1200W x 600H
VGB1290	1200W x 900H
VGB1212	1200W x 1200H
VGB1590	1500W x 900H
VGB1512	1500W x 1200H
VGB1812	1800W x 1200H
VGB2112	2100W x 1200H
VGB2412	2400W x 1200H





ALL PRICES EXCLUDE GST AND ARE SUBJECT TO CHANGE WITHOUT NOTICE • SOME ITEMS MAY REQUIRE ASSEMBLY EXPEDIA INSTALLATION SERVICE AVAILABLE • DELIVERY/FREIGHT APPLIES • PICK UP FROM WAREHOUSE – FREE

XR STANDARD WHITEBOARD

Pen Tray Included

Code	Size (mm)
#06339	900W x 600H
#06340	1200W x 900H
#06341	1200W x 1200H
#06342	1500W x 900H
#06343	1500W x 1200H
#06344	1800W x 900H
#06345	1800W x 1200H
#06346	2100W x 900H
#06347	2100W x 1200H
#06348	2400W x 1200H



XR PORCELAIN WHITEBOARD

Pen Tray Included

Code	Size (mm)
#06349	900W x 600H
#06350	1200W x 900H
#06351	1200W x 1200H
#06352	1500W x 900H
#06353	1500W x 1200H
#06354	1800W x 900H
#06355	1800W x 1200H
#06356	2100W x 1200H
#06357	2400W x 1200H
#06358	3000W x 1200H
#06359	3600W x 1200H

Lifetime Surface warranty

5 YEAR warranty



'Lifetime Surface Warranty'

XR MOBILE WHITEBOARD



Double Sided Mobile Pivoting Whiteboard

Code	Size (mm)
#06360	1200W x 900H
#06361	1500W x 900H
#06362	1500W x 1200H
#06363	1800W x 900H
#06364	1800W x 1200H

*Requires Assembly

XR MOBILE PORCELAIN WHITEBOARD




Double Sided Mobile Pivoting Porcelain Whiteboard

Code	Size (mm)
#06365	1200W x 900H
#06366	1500W x 1200H
#06367	1800W x 1200H

'Lifetime Surface Warranty'

XR Whiteboards

TERM PLANNERS



- No school can be without one
- 4 school terms divided into 11 weeks or single school term divided into daily/weekly intervals for quick and easy reference
- Laminated graphic surface with permanent lines. 3 sizes available
- 2 x Finepoint erasable markers included
- Magic Wipe cleaning cloth included

Code	Description	Size (mm)
VDT001	School Planner 4 Term	1200W x 900H
VDT002	School Planner 4 Term	1500W x 1200H
VDT003	School Planner 4 Term	2400W x 1200H
VDT100	School Planner 1 Term	1200W x 900H


8 9

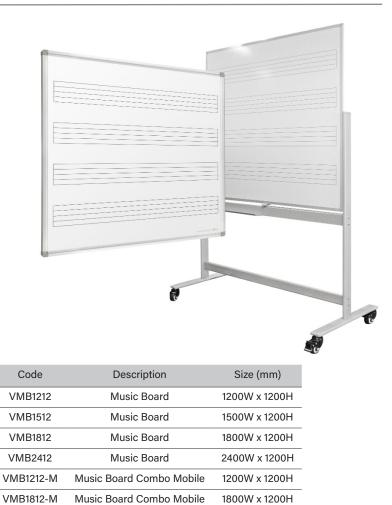
10

11

MUSIC BOARD

- Permanently ruled with 4 music staves
- Magnetic drywipe surface
- Pen tray with red, blue and black markers included
- Mobile music board is one side music board while the other side is a plain porcelain whiteboard





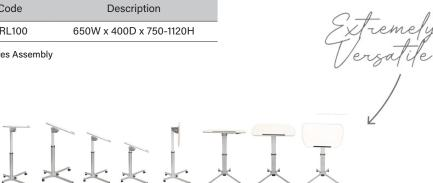
HEIGHT ADJUSTABLE LECTERN / DESK

Two tables in one and height adjustable. Unique pneumatic gas lift operation with foot release pedal tested to over 10,000 cycles. Table top can be tilted to various angles to provide a lectern that can be easily raised or lowered. Flat it provides a perfect small desk for exams or note taking. Perfect for schools, educational facilities or conferences.

- Height adjustable from 750 1120mm
- Table top section is 650 x 400mm
- 40mm lockable castors


Code	Description
BRL100	650W x 400D x 750-1120H

*Requires Assembly



COMMUNICATE ROOM DIVIDER

- Functional and very versatile room dividers
- Create any workspace, meeting area required
- Units can be linked together, form any shape link as many units as you like with optional connector kit
- Available in either double sided magnetic whiteboard one side, charcoal pin-able fabric board the other or double sided - magnetic whiteboard
- Large lockable 90mm castors
- Supplied with 2 adjustable flipchart hooks and 150mm magnetic pen tray





MODULO 'T' LEGS

- Fixed frame double sided pinboard
- Powdercoated steel stand with 'snap in' fittings
- Pinboards made with aluminium frame and in Autex velour fabric Velcro and pin receptive
- Colours: Autex Lime, Sanz, Koala, Blue

Code	Size (mm)
MPB1590A	1500H x 900W
MPB1512A	1500H x 1200W
MPB1810A	1800H x 1000W


*Requires Assembly

- Overall Size: 1500H x 900W Pinboard Size: 1450H x 850W
- Overall Size: 1500H x 1200W Pinboard Size: 1450H x 1150W
- Overall Size: 1800H x 1000W Pinboard Size: 1750H x 950W



MOBILE PINBOARD ACOUSTIC ROOM DIVIDER

- Double sided pin-able screen available in stylish Velcro friendly Autex smooth velour fabric
- Tough powder coated frame with durable locking castors
- Overall Size: 1895 High x 1085 Wide x 600 Deep
- Pinboard Size: 1660 High x 1020 Wide x 50 Deep
- Choose from 40 colours Colour Chart Page 91 (Please note: lead times may apply)



 Code
 Size (mm)

 MDP1810A
 1895H x 1085W

*Requires Assembly


DYNAMIC ACOUSTIC SCREENS

- Free standing dividing office panels
- · Pinnable fabric with black pvc edging
- Silver freestanding feet

Code	Size (mm)
#06335	1500L x 1500H
#06336	1800L x 1500H
#06337	1500L x 1800H
#06338	1800L x 1800H

*Requires Assembly







ALL PRICES EXCLUDE GST AND ARE SUBJECT TO CHANGE WITHOUT NOTICE · SOME ITEMS MAY REQUIRE ASSEMBLY EXPEDIA INSTALLATION SERVICE AVAILABLE · DELIVERY/FREIGHT APPLIES · PICK UP FROM WAREHOUSE - FREE

XR CORKBOARDS



• Wall Mounted Corkboard

•

- Concealed Corner Fixing
- Suitable for Pins or Stickers



5 YEAR warranty

Code	Size (mm)
#06319	900W x 600H
#06320	1200W x 900H
#06321	1200W x 1200H
#06322	1500W x 900H
#06323	1500W x 1200H
#06324	1800W x 900H
#06325	1800W x 1200H
#06326	2400W x 1200H

XR PINBOARDS





- Wall Mounted Pinboard
- Concealed Corner Fixing
- Includes Pins
- Available in Blue or Grey Fabric

Size (mm)
900W x 600H
1200W x 900H
1200W x 1200H
1500W x 900H
1500W x 1200H
1800W x 900H
1800W x 1200H
2400W x 1200H

COMBI WHITEBOARD & CORKBOARD



- Single sided board: 1/2 Magnetic Whiteboard, 1/2 Corkboard
- Practical and Versatile
- Aluminium Frame with Concealed Fixings
- Magnets Supplied


Code	Size (mm)
VCB9060	900 x 600
VCB1290	1200 x 900



WRAPPED NOTICEBOARDS


WRAPPED NOTICEBOARDS

Velcro Acceptable ONLY





	Code	Size (mm)
	WNBV129	1200W x 900H
	WNBV159	1500W x 900H
	WNBV189	1800W x 900H
	WNBV219	2100W x 900H
	WNBV249	2400W x 900H
_		





1200mm High - Wrapped


Code	Size (mm)
WNBV612	600W x 1200H
WNBV912	900W x 1200H
WNBV1212	1200W x 1200H
WNBV1512	1500W x 1200H
WNBV1812	1800W x 1200H
WNBV2112	2100W x 1200H
WNBV2412	2400W x 1200H
WNBV3012	3000W x 1200H
WNBV3612	3600W x 1200H

- \checkmark Noticeboards are made using Autex Vertiface decorative fabric
- √ Velcro Acceptable only (NOT pin-able)
- \checkmark Choose from 40 vibrant colours Colour Chart Page 91
- \checkmark Supplied with concealed fixing brackets for easy installation
- √ Velcro Dots starter pack included
- √ Custom sizes available (\$POA)

...from our FAST Range



Acoustic, Pin-able and Velcro Acceptable



Wrapped Fast Range Colours only: Koala, Granny Smith & Electric Blue

Fast Ran	ge Wrapped		Fast Range Wrapped	
Code	Size (mm)		Code	Size (mm)
WAPB99F	900W x 900H	-	WAPB1812F	1800W x 1200
WAPB129F	1200W x 900H	-	WAPB2112F	2100W x 1200
WAPB1212F	1200W x 1200H	-	WAPB2412F	2400W x 1200
WAPB1512F	1500W x 1200H	-	WAPB3012F	3000W x 1200
WAPB189F	1800W x 900H	-	WAPB3612F	3600W x 1200

*Price shown applies to Wrapped Fast Range colours only - Koala, Granny Smith & Electric Blue


- $\sqrt{\text{Acoustic}}$
- **√ Pin-able & Velcro Acceptable**
- \checkmark Custom sizes available (\$POA)
- √ Additional 37 Colours to choose from (\$POA)
- ✓ Supplied with Fully Concealed fixing brackets
- $\sqrt{100\%}$ Australian Made

ange

...from our FAST Range

ALUMINIUM FRAMED PINBOARDS

Acoustic, Pin-able and Velcro Acceptable



Aluminium Framed Fast Range Colours only: Koala, Granny Smith & Electric Blue

Fast Range Al	uminium Framed		Fast Range Aluminium Framed	
Code	Size (mm)		Code	Size (mm)
AAPB99F	900W x 900H	-	AAPB1812F	1800W x 1200H
AAPB129F	1200W x 900H	-	AAPB2112F	2100W x 1200H
AAPB1212F	1200W x 1200H	-	AAPB2412F	2400W x 1200H
AAPB1512F	1500W x 1200H	-	AAPB3012F	3000W x 1200H
AAPB189F	1800W x 900H	•	AAPB3612F	3600W x 1200H


*Price shown applies to Aluminium Framed Fast Range colours only - Koala, Granny Smith & Electric Blue

- $\sqrt{\text{Acoustic}}$
- √ Pin-able & Velcro Acceptable
- √ Custom sizes available (\$POA)
- \checkmark Additional 37 Colours to choose from (\$POA)
- \checkmark Supplied with Fully Concealed fixing brackets
- $\sqrt{100\%}$ Australian Made

...from our STANDARD Range

WRAPPED PINBOARDS 900H & 1200H

Acoustic, Pin-able and Velcro Acceptable



40 Vibrant Colours (Colour Chart Page 91) Supplied with Fully Concealed fixing brackets

Standa	ard 900H
Code	Size (mm)
WAPB99	900W x 900H
WAPB129	1200W x 900H
WAPB159	1500W x 900H
WAPB189	1800W x 900H
WAPB219	2100W x 900H
WAPB249	2400W x 900H
WAPB309	3000W x 900H
WAPB369	3600W x 900H

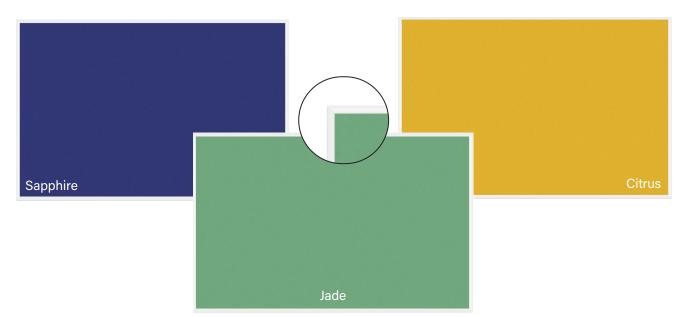
Stand	ard 1200H
Code	Size (mm)
WAPB912	900W x 1200H
WAPB1212	1200W x 1200H
WAPB1512	1500W x 1200H
WAPB1812	1800W x 1200H
WAPB2112	2100W x 1200H
WAPB2412	2400W x 1200H
WAPB3012	3000W x 1200H
WAPB3612	3600W x 1200H

- \checkmark Acoustic
- √ Pin-able & Velcro Acceptable
- √ Custom sizes available (\$POA)
- $\sqrt{}$ 40 Vibrant Colours to Choose from (Colour Chart page 91)
- $\sqrt{100\%}$ Australian Made

...from our STANDARD Range

ALUMINIUM FRAMED PINBOARDS 900H & 1200H

Acoustic, Pin-able and Velcro Acceptable



40 Vibrant Colours (Colour Chart Page 91) Supplied with Fully Concealed fixing brackets

Stand	lard 900H
Code	Size (mm)
AAPB99	900W x 900H
AAPB129	1200W x 900H
AAPB159	1500W x 900H
AAPB189	1800W x 900H
AAPB219	2100W x 900H
AAPB249	2400W x 900H
AAPB309	3000W x 900H
AAPB369	3600W x 900H

- √ Acoustic
- ✓ Pin-able & Velcro Acceptable
- √ Custom sizes available (\$POA)
- $\sqrt{}$ 40 Vibrant Colours to Choose from (Colour Chart page 91)
- √ 100% Australian Made

PEEL 'N' STICK TILES

Acoustic, Pin-able and Velcro Acceptable Peel 'N' Stick Tiles





Acoustic Peel 'N' Stick Tiles

Code: #06368 (Each box contains 6 x Tiles - each tile 600mm x 600mm) 40 colours to choose from - See Colour Chart on Page 91 *One Colour per Box

ALL PRICES EXCLUDE GST AND ARE SUBJECT TO CHANGE WITHOUT NOTICE · SOME ITEMS MAY REQUIRE ASSEMBLY EXPEDIA INSTALLATION SERVICE AVAILABLE · DELIVERY/FREIGHT APPLIES · PICK UP FROM WAREHOUSE - FREE

PEEL 'N' STICK TILES



*Indicative Image - Additional Curve Template Required *Custom-made Shelving \$POA

COLOUR CHART



Please Note: Colours depicted in this brochure are subject to the printing process. Swatches available on request

ALL PRICES EXCLUDE GST AND ARE SUBJECT TO CHANGE WITHOUT NOTICE • SOME ITEMS MAY REQUIRE ASSEMBLY EXPEDIA INSTALLATION SERVICE AVAILABLE • DELIVERY/FREIGHT APPLIES • PICK UP FROM WAREHOUSE – FREE



Visit our NEW WEBSITE!

LOGIN TO HAVE FULL ACCESS TO ALL PRODUCTS & PRICING!

Requesting a Login is easy....

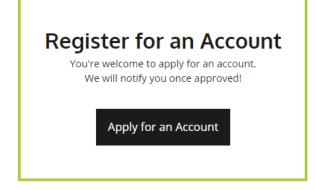
HERE'S HOW TO:

STEP 1: Visit www.leafinteriors.com.au

STEP 2: Click on our person (Top right of page)



STEP 3: Simply click 'Apply for an Account'.



STEP 4: We will be in touch with you to confirm your account!



100% Australian Owned Company

Please note: Colours depicted in this brochure are subject to the printing process. Swatches available on request

www.leafinteriors.com.au

info@leafinteriors.com.au